# SMART CONNECT: SIMPLIFYING BLUETOOTH HOME AUTOMATION CONTROL

Namrata Pal<sup>1</sup>, Niladri Mondal<sup>2</sup>, Apurva Kumar<sup>3</sup>, Sumanta Chatterjee<sup>4</sup>

<sup>1</sup>UG Student, Dept. of CSE, JIS College of Engineering, Kalyani, Nadia, WB, India.
<sup>2</sup> UG Student, Dept. of CSE, JIS College of Engineering Kalyani, Nadia, WB, India.
<sup>3</sup>UG Student, Dept. of CSE, JIS College of Engineering Kalyani, Nadia, WB, India.
<sup>4</sup> Asst. Professor, Dept. of CSE, JIS College of Engineering Kalyani, WB, India.

## **ABSTRACT:**

The emergence of smart home technologies has fundamentally transformed the way individuals interact with their living spaces, promising unprecedented levels of convenience, comfort, and energy efficiency. In response to this paradigm shift, the SmartConnect project introduces a pioneering solution that harnesses the power of Bluetooth connectivity to establish a centralized home automation control center. This innovative system aims to streamline the management of diverse smart home devices, encompassing lights, thermostats, and sensors, by providing users with a seamless interface accessible via smartphones or tablets. With a primary objective of empowering users to remotely monitor and control their home SmartConnect environment. facilitates personalized automation routines and responsive adjustments to changing environmental conditions. Leveraging Arduino microcontroller technology and Bluetooth communication protocols, SmartConnect offers a robust and scalable platform for home automation, designed to accommodate future expansions and updates while ensuring compatibility and functionality over the long term. In essence, SmartConnect represents a significant stride towards realizing the smart home vision, embodying a fusion of innovation, efficiency, and user-centric design.

Keywords- HC-05 Bluetooth Module, Arduino UNO Microcontroller.

#### I. INTRODUCTION

In recent years, the proliferation of smart home technologies has reshaped the way individuals interact with their living environments. From remotely controlling lights and thermostats to security cameras energy monitoring and consumption, the promise of a connected and automated home has become increasingly attainable. Central to this evolution is the integration of Bluetooth technology, enabling seamless communication between smart devices and control hubs. The "SmartConnect: Arduino-Based Bluetooth Smart Living" project leverages the capabilities of Arduino and Bluetooth technology to create a seamless home automation system. This approach is inspired by the work of Patil, Patil, and Patil (2019), who demonstrated the potential of Bluetooth-based home automation using Arduino, highlighting its effectiveness in enabling remote device control and enhancing user convenience [3].

The "SmartConnect: Arduino-Based Bluetooth Smart Living" project utilizes Arduino and Bluetooth technology to establish an efficient home automation system. Drawing inspiration from the work of Chung et al. (2011), which explored Bluetooth-based Android applications for smart living, this project aims to enhance user convenience and provide seamless remote control of household devices [8]. This project builds on the foundational concepts of home automation as described by Tom and Sitte (2006), who proposed the Family System as a reference model for



 International Journal of Scientific Research in Engineering and Management (IJSREM)

 Volume: 08 Issue: 06 | June - 2024
 SJIF Rating: 8.448
 ISSN: 2582-3930

developing home automation applications (Tom and Sitte, 2006). Their work highlights the importance of reliable communication and userfriendly interfaces in creating effective home automation systems (Tom and Sitte, 2006) [9]. the work of Mishra et al. (2020), who demonstrated the feasibility of integrating Arduino and Bluetooth for smart home automation (Mishra et al., 2020). Their study emphasized the ease of use, costeffectiveness, and reliability of using Arduino as a central controller in home automation systems (Mishra et al., 2020). By leveraging Bluetooth technology, they highlighted the potential for seamless communication between devices and user interfaces, providing a solid foundation for developing robust and user-friendly smart home solutions (Mishra et al., 2020) [12].

#### **II. RESEARCH METHODOLOGY:**

#### • Hardware Requirements:

For developing the system, we need the following hardware materials:

- Arduino Micro-Controller,
- HC-05 Bluetooth Module,
- Jumper Wires and
- Relay Module.

In this section, we explain the key hardware components used in the SmartConnect system, detailing their roles and functionalities to highlight their importance in achieving seamless home automation.

**1. Arduino UNO Micro-controller:** The Arduino UNO Micro-controller acts as the central processing unit of the SmartConnect system. It is chosen for its versatility, ease of programming, and extensive community support. The Arduino UNO processes data received from the HC-05 Bluetooth Module, executes the control logic, and manages connected devices through its input/output pins. It interprets commands sent from the smartphone application and translates them into actions, such as turning devices on or off or adjusting settings, thereby ensuring efficient and accurate device control.

2. HC-05 Bluetooth Module: The HC-05 Bluetooth Module is a key component for enabling wireless communication in the SmartConnect system. It allows the Arduino UNO to establish a robust and secure Bluetooth connection with the smartphone application. The module supports both master and slave modes, providing flexibility in how devices connect and communicate. Its reliable capabilities data transmission ensure that commands sent from the smartphone are received and executed by the Arduino promptly, facilitating seamless interaction between the user and the home automation system.




Figure 1: Arduino Micro-Controller




Figure 2: HC-05 Bluetooth Module

**3. Jumper Wires:** Female-to-male jumper wires are useful for making wire harnesses or jumping between headers on circuit boards. These jumper wires come in a 40-pin ribbon cable that can be pulled apart to make individual jumpers or kept together for an organized wiring harness.



4. Relay Module: The Relay Module is used to control high-power devices and appliances within the SmartConnect system. It acts as an interface between the low-power Arduino signals and the high-power electrical devices, enabling the Arduino to safely control appliances such as lights, fans, and other home electronics. Each relay on the module can be activated by the Arduino to open or close electrical circuits, allowing for precise and reliable control of connected devices. This capability is crucial for implementing automation scenarios and remote control functions within the home automation system.



Figure 3: Relay Module



Figure 4: Jumper Wires

In conclusion, the research methodology employed in the development of the SmartConnect system relied on three primary hardware components: the Arduino UNO microcontroller, Bluetooth modules, and relay modules. However, beyond these components, the project also necessitated the integration of additional materials and functionalities. These included the implementation of a smartphone application for user interaction and control, ensuring a seamless and intuitive user experience. Additionally, meticulous attention was given to power supply management to guarantee stable and reliable operation of all system components. By addressing these requirements comprehensively, the research methodology facilitated the successful realization of a robust and efficient home automation solution.

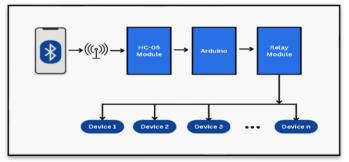
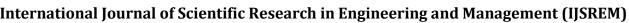


Fig 5: Block diagram of the proposed system

# **III. WORKING PRINCIPLE:**

The Bluetooth system seamless ensures communication. with the Arduino board effortlessly establishing a connection with the smartphone application to enable smooth interaction. Bluetooth modules on both ends facilitate secure, reliable, and bidirectional data exchange, ensuring consistent and dependable communication between the Arduino and the smartphone. Users enjoy an intuitive interaction experience through a user-friendly smartphone application, which transmits clear and concise control signals and commands to the Arduino via Bluetooth, making device management straightforward and efficient. The Arduino efficiently processes incoming Bluetooth data, interpreting and executing commands based on user preferences. It implements device control logic to manage and coordinate connected devices effectively. Precise signals are sent to connected actuators by the Arduino, ensuring seamless and accurate control of various devices. This setup allows users to remotely operate devices, turning them on or off and setting automation rules through the smartphone application, thus enhancing overall convenience and functionality.



Volume: 08 Issue: 06 | June - 2024

SJIF Rating: 8.448

ISSN: 2582-3930

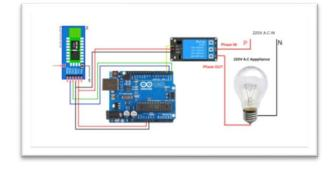


Fig 6: Circuit diagram

Furthermore, the system incorporates customizable automation scenarios that enable users to tailor their smart living experience according to their preferences and lifestyle needs.

Through the smartphone application, users can define specific conditions and triggers for various appliances, such as scheduling lights to turn on at sunset or setting the thermostat to adjust based on occupancy. This flexibility allows for a highly personalized and adaptive home environment. procedures Bluetooth pairing Secure are implemented to ensure that all data exchanged between the Arduino and the smartphone remains confidential and protected from unauthorized access. The robust power management system ensures that all components receive a stable and sufficient power supply, contributing to the system's overall reliability and longevity.

Comprehensive testing and debugging processes further validate the system's performance, ensuring that both hardware and software components operate seamlessly under real-world conditions. By combining these features, the SmartConnect system not only enhances convenience and efficiency but also promotes a secure and responsive smart living ecosystem.

## V. RESULT & DISCUSSION:

**Table 1:** Experimental result analysis of ourproposed SmartConnect System:

Sl no.	Used appliances	Sample no.	Output/Results: (1: Successful; 0: Unsuccessful)
1	Tube Light	Sample 1	1
2		Sample 2	1
3		Sample 3	1

4		Sample 4	1
5		Sample 5	1
6		Sample 6	0
7		Sample 7	1
8		Sample 8	1
9		Sample 9	1
10		Sample 10	1
11	Ceiling Fan	Sample 1	1
12		Sample 2	1
13		Sample 3	1
14		Sample 4	1
15		Sample 5	1
16		Sample 6	1
17		Sample 7	1
18		Sample 8	1
19		Sample 9	1
20		Sample 10	1
21	Refrigerator	Sample 1	1
22		Sample 2	1
23		Sample 3	1
24		Sample 4	1
25		Sample 5	1
26		Sample 6	1
27		Sample 7	1
28		Sample 8	1
29		Sample 9	1
30		Sample 10	1
31	LED Light	Sample 1	1
32		Sample 2	1
33		Sample 3	1
34		Sample 4	1
35		Sample 5	1
36		Sample 6	1
37		Sample 7	1
38		Sample 8	1
39		Sample 9	1
40		Sample 10	1

Here is the table of the social experiment we've run to test the acceptability and the accuracy of our proposed system. In this proposed model we have taken 100 samples to check whether the system works properly or not. We have concluded that not all the times our system will work properly but, in most cases, our system gives accurate value and works properly. The accuracy of this proposed work is more than 98%. The full table is available



International Journal of Scientific Research in Engineering and Management (IJSREM)

Volume: 08 Issue: 06 | June - 2024

SJIF Rating: 8.448

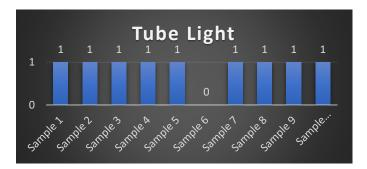
ISSN: 2582-3930

at:

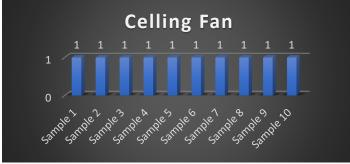
https://docs.google.com/spreadsheets/d/1R8Jvi0U vlTGql74xrd1ynrbh-EocVsiwStj4Tgsi9g/edit?usp=sharing

The results are summarized in the form of bar graphs, which illustrate the performance of the system across different appliances. These appliances included smart lights, smart plugs, ceiling fans, thermostats, air conditioners, garage door openers, security cameras, smart locks, coffee televisions, refrigerators, makers, washing machines, smart curtains, humidifiers, and water heaters.

The success of each test was quantified using a binary scale, where '1' represents a successful test and '0' represents an unsuccessful test. Each bar in a graph represents the success rate for a particular appliance, providing a clear visual representation of the system's reliability and effectiveness in controlling and automating these devices.







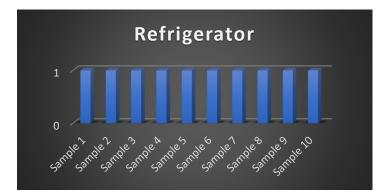


Fig 7: Result and accuracy analysis of different appliances

#### VI. CONCLUSION AND FUTURE SCOPE :

In essence, the "SmartConnect: Arduino-Based Bluetooth Smart Living" project exemplifies the transformative potential of integrating Arduino's microcontroller capabilities versatile with Bluetooth technology, revolutionizing home automation. This seamless integration allows for intuitive and efficient control of domestic environments, enabling real-time, data-driven decisions that enhance convenience and promote energy efficiency. By establishing an intelligent personal area network, the project not only showcases current smart home technologies but also sets the stage for future advancements in the Internet of Things (IoT), highlighting a future where homes are increasingly adaptive to our needs and preferences. This project serves as a testament to the innovative possibilities in creating responsive. sustainable living spaces and underscores the significant impact of smart home technologies on modern living.

Looking ahead, the "SmartConnect: Arduino-Based Bluetooth Smart Living" project has exciting future prospects. By integrating AI, voice control, and advanced security measures, the system can offer personalized, convenient, and secure smart home experiences. Enhanced energy management, expanded device compatibility, and scalability will further elevate user satisfaction and system versatility. Additionally. features like AR interfaces and social integration promise novel interaction and community engagement, ensuring the project remains at the forefront of innovation in smart living technology.



#### VII. Reference:

- Alarifi, A., Al-Zahrani, A., Al-Dhubyani, A., Al-Qasimi, 1. M., and Al-Madani, F. (2016). "A Review of Arduino-Based Bluetooth Home Automation Systems". International Journal of Computer Applications, Vol. 137, No. 16, pp. 32-38 March 2016.
- Singh, R., Gupta, V., and Kumar, A. (2018). "Home Automation Using Arduino and Bluetooth Control". International Journal of Recent Engineering and Research, Vol. 6, No. 3, March 2018 pp. 125-132.
- Patil, S. B., Patil, U. S., and Patil, S. R. (2019). "Bluetooth 3. Based Home Automation System Using Arduino". International Journal of Recent Engineering Research and Development, Vol. 6, No. 7, pp. 40-44 July 2019.
- Elhajj, M. E., El-Said, M. G., and Ramadan, S. I. (2013). 4. "Smart Home Automation Using Arduino". Mediterranean Journal of Scientific Research, Vol. 27, No. 4, pp. 1057-1066 April 2013.
- Gupta, R., Sharma, N., and Verma, P. (2014). "Home Automation System Using Arduino and HC-05 Bluetooth Module". International Journal of Engineering and Advanced Technology, Vol. 4, No. 4, pp. 113-120 April 2013.
- Patil, S. R., Patil, U. S., and Patil, S. B. (2015). "Arduino 6. Based Home Automation System Using GSM and Bluetooth Technology". International Journal of 12. Kousalya, M., Sharma, R., Gupta, P., and Srinivasan, S.
- (2018). "Arduino Based Bluetooth Controlled Home Automation System". International Journal of Innovative Science and Engineering Technology, Vol. 5, No. 2, February 2018 pp. 11-18.
- 13. Islam, M. R., Rahman, M. S., Hossain, M. K., and Hasan, M. M. (2018). "An Android Based Bluetooth Controlled Home Automation System Using Arduino". International Journal of Scientific & Engineering Research, Vol. 9, No. 6, pp. 2615-2620 June 2018.

Engineering Research and General Science, Vol. 5, No. 7, pp. 764-771 July 2015.

- 7. Pradeep et al. (2016). Design and Implementation of Bluetooth Based Home Automation System Using Arduino Uno. International Journal of Innovative Research in Science, Engineering and Technology, 5(5): 1221-1227 May 2016.
- Chung, C.-C., Wang, S.-C., Huang, C. Y., and Lin, C.-"Bluetooth-based Android M.(2011) Interactive Applications for Smart Living", 2011 Second International Conference on Innovations in Bio-inspired Computing and Applications (IBICA-2011), Shenzhen, China, 16-18December 2011,pp.309-312.
- 9. Tom, M. and Sitte, J. (2006) "Family System: A Reference Model for Developing Home Automation Applications", IEEE International Conference on Systems, Man, and Cybernetics, 8- 11October 2006, Taipei, Taiwan, pp. 32-37. International Journal of Wireless & Mobile Networks (IJWMN) Vol. 5, No. 1, February 2013.
- 10. Shepherd, R. (2001) "Bluetooth Wireless Technology in the Home", Electronics & Communication Engineering, Vol. 13, No. 5, pp.195-203 September 2001.
- 11. Mishra, P., Sahu, R., and Sharma, A. (2020). "Arduino and Bluetooth Based Smart Home Automation System". International Journal of Engineering and Advanced Technology, Vol. 9, No. 2, pp. 144-150 February 2020.
- 14. Mondal, A., Roy, S., and Ghosh, S. (2022). "An IoT Based Smart Home Automation System Using Arduino and ESP8266". International Journal of Engineering and Computer Science, Vol. 11, No. 1, pp. 1-8 January 2022.
- 15. Shah, K., Patel, D., and Mehta, A. (2021). "Development of a Low-Cost Voice-Controlled Home Automation System Using Arduino and Bluetooth". International Journal of Advanced Science and Engineering, Vol. 9, No. 6, pp. 1390-1395 June 2021.