

Social Media Analytics and Business Performance

Submitted By

FAIZAN ASHRAF {22GSOB2010658}

UNDER THE GUIDANCE OF:

Dr. Priya Singh

School of Business

Galgotias University

ABSTRACT

Author: Faizan Ashraf

Title: SOCIAL MEDIA ANALYTICS AND BUSINESS PERFORMANCE

Year: 2024

Place: GALGOTIAS UNIVERSITY

Type: Master's Thesis. GALGOTIAS UNIVERSITY

Supervisor: Dr. Priya Singh

This paper examines the crucial role of social media analytics in enhancing business performance. With the exponential growth of social media platforms, businesses are increasingly leveraging these platforms to connect with customers, drive engagement, and boost sales. Social media analytics enables businesses to extract valuable insights from the vast amount of data generated on these platforms, allowing for informed decision-making and targeted marketing strategies. Through a comprehensive review of existing literature and case studies, this paper highlights the various ways in which social media analytics contributes to improving business performance, including customer sentiment analysis, competitor benchmarking, trend identification, and campaign optimization. Additionally, it explores the challenges and opportunities associated with implementing social media analytics initiatives and provides recommendations for businesses seeking to maximize the impact of their social media efforts on overall performance. Overall, this paper underscores the transformative potential of social media analytics in driving business success in the digital age.

EXECUTIVE SUMMARY

High engagement indicates strong interest and interaction with your brand. Audience Demographics: Understanding the demographics of your social media followers helps tailor content and target advertising effectively. Age, gender, location, and interests are crucial insights. Conversion Rates: Track how many social media interactions lead to desired actions such as website visits, sign-ups, or purchases. Analyzing conversion rates helps assess the effectiveness of your social media marketing efforts. Revenue Generated: Measure the direct impact of social media on revenue generation. This can include sales attributed to social media campaigns, referral traffic, or conversions tracked through specific social media channels. ROI Analysis: Calculate the return on investment (ROI) for social media marketing initiatives by comparing the costs associated with campaigns to the revenue generated or other measurable outcomes. Sentiment Analysis: Monitor sentiment towards your brand on social media platforms to gauge customer satisfaction and identify areas for improvement. Positive sentiment indicates strong brand perception, while negative sentiment may require corrective action. Competitive Benchmarking: Compare your social media performance with competitors to identify strengths and weaknesses. Analyzing competitor strategies can provide valuable insights for optimizing your own social media presence. By analyzing these key metrics, businesses can gain valuable insights into the effectiveness of their social media efforts and make data-driven decisions to improve performance and achieve business objectives.

1. INTRODUCTION:-

Social media analytics is the process of gathering and analyzing data from social media platforms to derive insights into audience behavior, engagement patterns, and the effectiveness of marketing efforts. It plays a crucial role in informing business decisions and optimizing social media strategies to achieve organizational goals. Business performance on social media is determined by various metrics that measure the impact of social media activities on key objectives such as brand awareness, customer engagement, lead generation, and revenue generation. By leveraging social media analytics, businesses can track performance metrics, identify trends, and make informed decisions to improve their online presence and overall business outcomes. This introduction sets the stage for exploring how social media analytics enables businesses to assess their performance, understand audience preferences, and optimize their social media strategies to drive success in today's digital landscape.

There are several key drivers that motivate businesses to leverage social media analytics for improving business performance :

- Data-Driven Decision Making:** Businesses increasingly rely on data to inform their strategic decisions. Social media analytics provides valuable insights into customer behavior, preferences, and trends, enabling businesses to make informed decisions that are based on real-time data rather than intuition or assumptions.
- Improved Targeting and Personalization:** By analyzing social media data, businesses can gain a deeper understanding of their target audience's demographics, interests, and preferences. This allows for more precise targeting of marketing efforts and the delivery of personalized content that resonates with individual customers, leading to higher engagement and conversion rates.
- Optimizing Marketing Campaigns:** Social media analytics enables businesses to measure the effectiveness of their marketing campaigns in real-time. By tracking metrics such as reach, engagement, and conversion rates, businesses can identify which campaigns are performing well and allocate resources accordingly. This allows for continuous optimization and improvement of marketing strategies to maximize ROI.
- Monitoring Brand Reputation:** Social media analytics allows businesses to monitor conversations and sentiment surrounding their brand in real-time. By tracking mentions, comments, and reviews on social media platforms, businesses can identify potential issues or opportunities and take proactive steps to manage their brand reputation effectively.
- Competitive Insights:** Analyzing social media data can provide valuable insights into competitors' strategies, performance, and customer perceptions. By benchmarking against competitors and identifying industry trends, businesses can gain a competitive edge and adapt their strategies to stay ahead in the market.
- Customer Service Improvement:** Social media analytics helps businesses to understand customer feedback and sentiment, allowing them to identify areas for improvement in products or services. By promptly addressing customer inquiries, concerns, and complaints on social media platforms, businesses can enhance customer satisfaction and loyalty.

Overall, the use of social media analytics is driven by the need for data-driven decision making, improved targeting and personalization, optimization of marketing campaigns, brand reputation management, competitive insights, and customer service improvement. By harnessing the power of social media analytics.

Several factors influence social media analytics and business performance:

1. **Data Quality and Availability:** The quality and availability of data from social media platforms directly impact the accuracy and depth of analytics insights. Access to comprehensive and reliable data sources is essential for meaningful analysis.
2. **Technology and Tools:** The availability of advanced analytics tools and technologies greatly influences the depth and sophistication of social media analytics. Businesses need access to platforms that can handle large volumes of data, provide real-time insights, and offer advanced analytical capabilities such as sentiment analysis and predictive modeling.
3. **Strategy Alignment:** Business performance on social media is closely tied to the alignment of social media strategies with overall business goals and objectives. A well-defined strategy that outlines clear goals, target audiences, and key performance indicators (KPIs) is essential for driving success.
4. **Resource Allocation:** The allocation of resources, including budget, time, and personnel, to social media analytics initiatives impacts the depth and effectiveness of analysis. Adequate investment in analytics capabilities and skilled personnel is crucial for generating meaningful insights and driving performance improvements.

In recent years, the proliferation of social media platforms has revolutionized the way businesses interact with their customers and market their products or services. With billions of users actively engaging on platforms like Facebook, Instagram, Twitter, and LinkedIn, social media has become a powerful tool for businesses to connect, engage, and influence their target audience. However, with this vast landscape of digital interactions comes an equally vast amount of data that can be overwhelming to navigate and analyze.

This is where social media analytics comes into play. Social media analytics refers to the process of collecting, analyzing, and interpreting data from social media platforms to glean insights into customer behavior, market trends, and competitor activities. By harnessing the power of social media analytics, businesses can unlock valuable insights that inform strategic decision-making, drive targeted marketing campaigns, and ultimately improve overall business performance.

In this paper, we will explore the intersection of social media analytics and business performance. We will delve into the various ways in which social media analytics can be utilized to enhance business performance, including but not limited to:

1. **Customer Insights:** Understanding customer preferences, sentiments, and behaviors through social

media data analysis.

2. Competitor Analysis: Monitoring competitor activities, benchmarking performance, and identifying market opportunities.
3. Campaign Optimization: Fine-tuning marketing campaigns based on real-time feedback and performance metrics derived from social media analytics.
4. Trend Identification: Spotting emerging trends and capitalizing on them to stay ahead of the competition.
5. Brand Reputation Management: Monitoring brand mentions, addressing customer feedback, and mitigating potential crises through proactive social media analytics strategies.

By examining these key areas, we aim to provide a comprehensive understanding of how social media analytics can be leveraged as a strategic asset to drive business success. Additionally, we will discuss the challenges and considerations associated with implementing social media analytics initiatives, as well as best practices for maximizing the impact of social media on business performance.

Overall, this paper seeks to underscore the critical role of social media analytics in today's digital landscape and its potential to drive tangible business outcomes. Through real-world examples, case studies, and expert insights, we hope to equip businesses with the knowledge and tools they need to harness the full potential of social media analytics in achieving their strategic objectives.

Introduction to Social Media Analytics

Social media has revolutionized the way we communicate, connect, and consume information

In conclusion, social media analytics offers a wealth of opportunities for businesses and individuals to gain valuable insights from the vast amount of data generated on social media platforms

Tips for effective social media analytics include setting clear objectives, selecting the right metrics, and using robust analytics tools

Case studies have shown the transformative impact of social media analytics



Why is social media analytics important? The answer lies in the immense potential it holds for businesses and individuals alike

Social media analytics encompasses a wide range of techniques and tools

Another powerful tool in social media analytics is network analysis

2. OBJECTIVES :-

The objectives of social media analytics and business performance can vary depending on the specific goals and priorities of each organization. However, common objectives include:

Understanding Audience Behavior: Analyzing social media data helps businesses understand their audience's preferences, interests, and behavior patterns. This insight enables more targeted and effective marketing strategies.

Measuring Engagement and Reach: Social media analytics allows businesses to measure engagement metrics such as likes, shares, comments, and reach. These metrics help assess the effectiveness of social media campaigns and content.

Improving Customer Service: By monitoring social media conversations and sentiment, businesses can identify and address customer inquiries, concerns, and complaints in real-time. This proactive approach to customer service can enhance customer satisfaction and loyalty.

Enhancing Brand Reputation: Social media analytics enables businesses to monitor brand mentions, sentiment, and reputation across various platforms. By actively managing their online reputation, businesses can mitigate negative feedback and cultivate a positive brand image.

Optimizing Marketing Strategies: Social media analytics provides insights into the performance of marketing campaigns, allowing businesses to identify which strategies are most effective in driving engagement, conversions, and sales. This data-driven approach helps optimize marketing spend and maximize ROI.

Generating Leads and Conversions: Analyzing social media data helps businesses identify potential leads and track their journey through the sales funnel. By understanding how social media interactions contribute to conversions, businesses can optimize their lead generation efforts and increase sales.

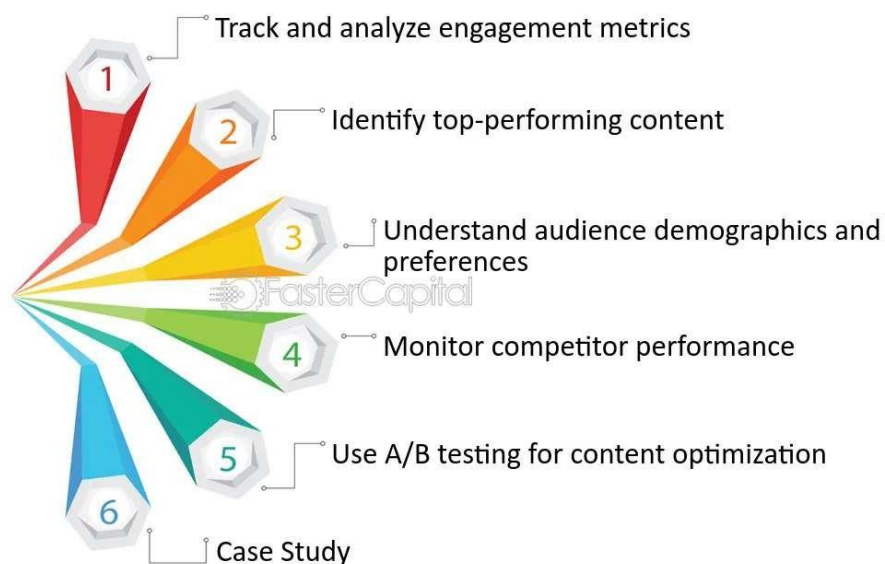
The primary objective of this paper is to explore the role of social media analytics in enhancing business performance. Specifically, we aim to achieve the following objectives:

1. **Understanding the Value Proposition:** We seek to elucidate the value proposition of social media analytics for businesses, highlighting its potential to drive strategic decision-making, improve marketing effectiveness, and ultimately contribute to overall business success.
2. **Examining Key Applications:** We will delve into the various applications of social media analytics in the context of business performance, including customer insights, competitor analysis, campaign optimization, trend identification, and brand reputation management.
3. **Identifying Best Practices:** By analyzing real-world case studies and expert insights, we aim to identify best practices for leveraging social media analytics effectively to achieve business objectives.

4. **Exploring Challenges and Considerations:** We will discuss the challenges and considerations associated with implementing social media analytics initiatives, such as data privacy concerns, algorithmic biases, and resource constraints, and provide recommendations for overcoming these obstacles.
5. **Providing Actionable Recommendations:** Based on our analysis, we will provide actionable recommendations for businesses seeking to maximize the impact of their social media analytics efforts on business performance.

Overall, the objective of this paper is to provide a comprehensive understanding of the relationship between social media analytics and business performance and to equip businesses with the knowledge and tools they need to harness the full potential of social media analytics in driving tangible business outcomes.

Utilizing Social Media Analytics to Optimize Content Performance



1. **Track and analyse engagement metrics:**

One of the key benefits of social media analytics is the ability to track and analyse various engagement metrics. These metrics provide valuable insights into how your content is performing and can help you optimize your strategy. For example, you can track metrics like likes, comments, shares, and click-through rates to understand which types of content resonate most with your audience. By analysing these metrics, you can identify patterns and trends that can guide your content creation efforts.

2. Identify top performing content:

Social media analytics can help you identify your top-performing content, allowing you to replicate its success. By analysing metrics such as reach and engagement, you can determine which posts have generated the most interest and engagement from your audience. For instance, if you find that your audience responds well to video content, you can focus on creating more videos to increase engagement and reach.

3. Understand audience demographics and preferences:

Social media analytics provides valuable insights into your audience demographics and preferences. By analysing data such as age, gender, location, and interests, you can gain a deeper understanding of who your audience is and what they prefer. This information can help you tailor your content to better resonate with your target audience. For example, if you discover that a significant portion of your audience is interested in sustainability, you can create content that aligns with their interests and values.

4. Monitor competitor performance:

Social media analytics can also be used to monitor your competitors' performance. By analysing their content strategy and engagement metrics, you can gain insights into what is working for them and apply those learnings to your own strategy. For instance, if you notice that a competitor's video content consistently receives high engagement, you can experiment with video content formats to improve your own engagement rates.

5. Use A/B testing for content optimization:

A/B testing is a powerful technique that can be applied to social media link optimization. By testing different variations of your content and analysing the results, you can determine which elements are most effective in driving engagement and conversion. For example, you can test different headlines, visuals, or call-to-action buttons to see which combination generates the highest click-through rates. A/B testing allows you to make data-driven decisions and continuously improve your content strategy.

6. Case Study: Nike's social media analytics success:

Nike is a brand that has effectively utilized social media analytics to optimize its content performance. By tracking engagement metrics and analysing audience preferences, Nike identified that their audience responded well to inspirational stories and user-generated content. Leveraging this insight, Nike created campaigns like the "Nike Women" campaign, which featured empowering stories of female athletes. This content strategy resulted in increased engagement, brand loyalty, and ultimately, revenue growth for Nike.

In conclusion, social media analytics is powerful tool content performance. By tracking and analysing engagement metrics, identifying top-performing content, understanding audience demographics and preferences, monitoring competitors, and utilizing A/B testing, you can continuously improve your content strategy. Successful brands like Nike have demonstrated the effectiveness of leveraging social media analytics to craft engaging content that resonates with their audience.

NEED OF STUDY

Studying social media analytics and its impact on business performance can offer valuable insights into consumer behavior, market trends, and effective marketing strategies. It helps businesses understand how their online presence translates into tangible outcomes, such as sales, brand awareness, and customer engagement. Additionally, it enables companies to make data-driven decisions, optimize their social media strategies, and stay competitive in the digital landscape.

Here are some specific points on the need for studying social media analytics and its impact on business performance:

1. **Understanding Consumer Behavior:** Social media analytics provide deep insights into consumer preferences, interests, and sentiments. By analyzing social media data, businesses can understand what drives their target audience, enabling them to tailor their products, services, and marketing campaigns accordingly.
2. **Measuring Effectiveness of Marketing Efforts:** Social media analytics allow businesses to track the performance of their marketing campaigns in real-time. By monitoring metrics such as engagement, reach, and conversion rates, companies can assess the effectiveness of their social media strategies and make necessary adjustments to optimize results.
3. **Competitive Analysis:** Studying social media analytics helps businesses keep tabs on their competitors' activities and performance in the digital space. By analyzing competitors' social media presence, content strategies, and audience engagement, companies can identify areas of opportunity and potential threats, allowing them to stay ahead in the market.
4. **Identifying Trends and Opportunities:** Social media analytics can uncover emerging trends, industry insights, and market opportunities. By monitoring conversations, hashtags, and user-generated content, businesses can identify trends early on and capitalize on them to gain a competitive edge.

5. **Enhancing Customer Experience:** By analyzing social media data, businesses can gain valuable feedback from customers in real-time. This feedback can be used to improve products, services, and overall customer experience, fostering loyalty and satisfaction.

6. **Risk Management:** Social media analytics also help businesses mitigate risks by monitoring for potential crises, negative feedback, or brand reputation issues. By identifying and addressing issues promptly, companies can protect their brand image and maintain customer trust.

3. **CHALLENGES AND LIMITATIONS**

Challenges and limitations associated with social media analytics and its impact on business performance:

1. **Data Quality and Reliability:** One of the primary challenges in social media analytics is ensuring the quality and reliability of the data. Social media platforms generate vast amounts of unstructured data, which may contain noise, irrelevant information, or even misinformation. This can lead to inaccuracies in analysis and decision-making.

2. **Privacy Concerns and Ethical Considerations:** Analyzing social media data raises privacy concerns and ethical considerations regarding the collection, storage, and use of personal information. Businesses need to navigate complex privacy regulations and ensure that they are handling user data in a transparent and ethical manner.

3. **Complexity of Analysis:** Analyzing social media data requires sophisticated tools and techniques due to its unstructured nature and sheer volume. Businesses may face challenges in extracting actionable insights from the data and translating them into meaningful strategies and actions.

4. **Limited Context:** Social media analytics often provide limited context about users' intentions, motivations, and behaviors. While analytics metrics can indicate engagement levels or sentiment, they may not fully capture the underlying reasons behind users' actions, making it challenging to derive actionable insights.

5. **Platform-Specific Challenges:** Each social media platform has its own algorithms, features, and user behaviors, posing challenges for businesses in analyzing and comparing data across multiple platforms. What works on one platform may not necessarily work on another, requiring tailored strategies for each platform.

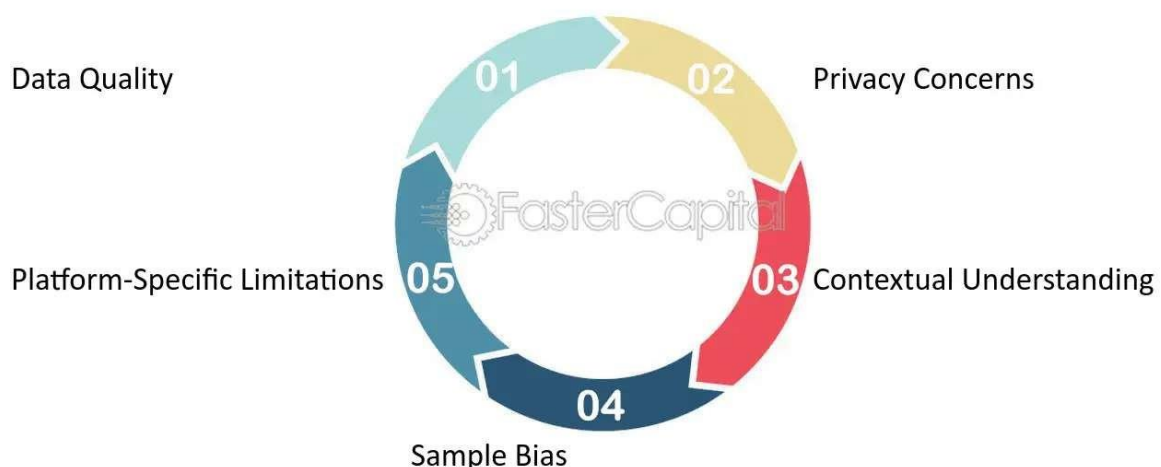
6. **Measuring ROI:** While social media analytics can provide valuable insights into engagement metrics, sentiment analysis, and brand awareness, measuring the return on investment (ROI) of social media efforts remains challenging. Connecting social media activities directly to tangible business outcomes, such as sales or revenue, can be complex and requires robust attribution models.

7. **Real-Time Monitoring and Response:** Social media operates in real-time, requiring businesses to continuously monitor and respond to conversations, trends, and feedback. This necessitates dedicated resources and processes for timely engagement and crisis management.

8. **Algorithmic Bias:** Social media analytics algorithms may exhibit bias, leading to skewed results or discriminatory outcomes. Businesses need to be aware of potential biases in their analytics tools and take steps to mitigate them to ensure fair and accurate analysis.

Despite these challenges and limitations, social media analytics remains a valuable tool for businesses to understand consumer behavior, enhance marketing strategies, and improve overall business performance. By addressing these challenges and leveraging the strengths of social media analytics, businesses can derive meaningful insights and stay competitive in the digital landscape.

Challenges and Limitations in Social Media Analytics



Social media analytics has revolutionized the way businesses understand and engage with their target audience. By analysing user behaviour on social platforms, companies can gain valuable insights into consumer preference, trends, and sentiments. However, it is important to acknowledge that social media analytics also comes with its fair share of challenges and limitations. These obstacles can hinder the accuracy and effectiveness of the analysis, making it crucial for businesses to be aware of them in

order to make informed decisions based on the data they collect.

1. **Data Quality:** One of the primary challenges in social media analytics is ensuring the quality of the data being analysed. Social media platform generate vast amounts of unstructured data, including text, images, videos, and emojis. This data can be noisy,

incomplete, or even misleading due to factors such as spam accounts, fake profiles, or bots.

For instance, if a company is analysing sentiment analysis on Twitter but fails to filter out automated bot accounts that artificially inflate positive sentiment, the results may be skewed and inaccurate.

2. **Privacy Concerns:** As social media analytics involves collecting and analysing user-generated content, privacy concerns arise. Users may feel uncomfortable knowing that their posts or interactions are being monitored and analysed by businesses. Striking a balance between respecting user privacy and extracting useful insights can be challenging for companies. It is essential for organizations to handle user data ethically and transparently while adhering to relevant privacy regulations.

3. **Contextual Understanding:** Social media analytics often struggles with understanding the context behind users' posts or comments accurately. Language nuances, sarcasm, irony, or cultural references can be challenging for algorithms to interpret correctly. For example, a sentiment analysis algorithm might misinterpret a sarcastic comment as positive feedback if it solely relies on keyword matching without considering the overall context of the conversation.

4. **Sample Bias:** Another limitation in social media analytics is sample bias. The data collected from social platforms may not represent the entire population accurately. Certain demographics or user groups may be overrepresented, while others may be underrepresented. This bias can lead to skewed insights and inaccurate conclusions. For instance, if a company's target audience primarily consists of older adults, analysing data from a platform predominantly used by teenagers may not provide an accurate conclusions of their customers' preferences.

5. **Platform-Specific Limitations:** Each social media platform has its own limitations when it comes to data accessibility and analysis. Some platforms may restrict access to certain types of data or limit the number of API calls, making it challenging to collect comprehensive data.

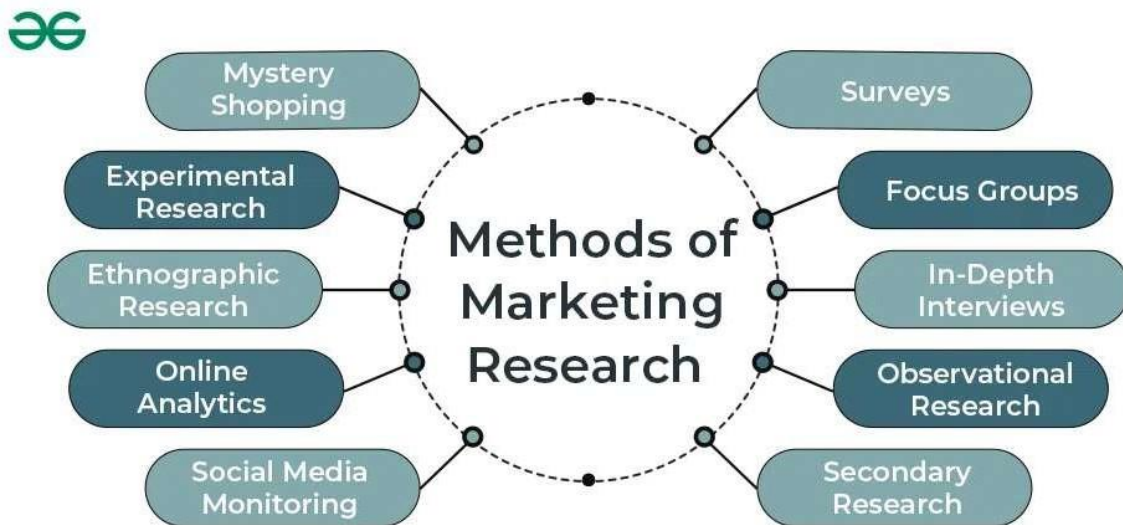
4. RESEARCH METHODOLOGY:-

Research methodology for studying the relationship between social media analytics and business performance typically involves several key steps:

1. **Literature Review:** Review existing research to understand the current state of knowledge on the topic, including theories, models, and methodologies used by other researchers.
2. **Research Design:** Determine the type of research to be conducted, such as exploratory, descriptive, or causal. Decide on the scope, objectives, and hypotheses of the study.
3. **Data Collection:** Gather data from various sources, including social media platforms, financial reports, surveys, and interviews. Consider both quantitative data (e.g., engagement metrics, sales figures) and qualitative data (e.g., customer feedback, managerial insights).
4. **Measurement:** Define key variables related to social media analytics (e.g., reach, engagement, sentiment analysis) and business performance (e.g., revenue, market share, customer satisfaction). Choose appropriate measurement techniques and tools.
5. **Data Analysis:** Analyze the collected data using statistical methods, such as regression analysis, correlation analysis, or structural equation modeling. Explore the relationships between social media metrics and business performance indicators.
6. **Interpretation:** Interpret the findings in light of the research objectives and hypotheses. Discuss the implications for theory and practice, including recommendations for businesses.
7. **Limitations and Future Research:** Acknowledge any limitations of the study, such as sample size or data reliability, and suggest directions for future research to address these limitations.
8. **Reporting:** Present the research findings in a clear and concise manner, following academic or industry standards for research reporting. Consider publishing the findings in academic journals, conference proceedings, or industry reports.

Throughout the research process, it's important to maintain rigor and transparency to ensure the validity and reliability of the findings. Additionally, consider ethical considerations, such as data privacy and confidentiality, when conducting research involving social media data.

Marketing Research is defined as a systematic and comprehensive process of gathering, analyzing, and interpreting information to gain insights into various aspects of marketing, such as market trends, consumer behaviour, competition, and product or service performance. It plays a pivotal role in guiding businesses and organizations to make informed and strategic decisions. Marketing research is a dynamic and ongoing process, integral to effective decision-making in today's competitive business environment. There are various methods of conducting marketing research such as surveys, focus groups, in-depth interviews, observational research, secondary research, social media monitoring, and more.



Methods of Conducting Marketing Research\

1. Surveys

Surveys are a commonly used method in marketing research, involving the collection of data from a sample of respondents through structured questionnaires or interviews. Surveys can be conducted using various modes, including online surveys, telephonic interviews, face-to-face interviews, and mailed questionnaires. They are a valuable tool for gathering quantitative data and insights into consumer preferences, opinions, attitudes, and behaviour.

Advantages of Surveys:

Efficiency: Surveys can efficiently collect data from a large number of respondents, making them suitable for

obtaining a broad perspective on a target market.

Structured and Standardized : Surveys use standardized questions and response formats, making data collection and analysis more systematic and objective.

Versatility: Surveys can be administered in various formats, such as online, telephone, or in person, allowing flexibility in data collection.

Disadvantages of Surveys:

Non-Response Bias: Low response rates can introduce non-response bias, as those who do not respond may have different characteristics or opinions from those who do.

Survey Design Challenges: Poorly designed surveys can lead to ambiguous or biased responses. Crafting clear, unbiased questions is crucial.

Cost and Time: Designing, administering, and analyzing surveys can be time-consuming and costly, especially for large-scale research.

Limited Depth: Surveys are generally better at collecting breadth of information rather than in- depth insights. They may not provide a nuanced understanding of complex issues.

2. Focus Groups

Focus groups are a qualitative research method used in marketing research to gain insights into consumer opinions, perceptions, attitudes, and feelings about products, services, or marketing concepts. In a focus group, a small group of carefully selected participants, typically ranging from 6 to 12 individuals, is brought together to engage in open and guided discussions led by a skilled moderator. These discussions are conducted in a comfortable and controlled environment, encouraging participants to express their thoughts and reactions to specific topics or stimuli. The main objectives of focus groups are to explore, understand, and uncover deeper insights that can inform marketing strategies, product development, and communication campaigns.

Advantages of Focus Groups:

Rich Qualitative Data: Focus groups provide rich and detailed qualitative data that can offer deeper insights into consumer behaviour, emotions, and motivations, which quantitative methods may not capture.

Group Dynamics: The interaction among participants can lead to valuable group dynamics, allowing for spontaneous discussions, idea generation, and peer influence that can reveal hidden insights.

In-Depth Exploration: Focus groups allow for in-depth exploration of complex topics or concepts, helping businesses understand the “why” behind consumer preferences and behaviors.

Disadvantages of Focus Groups:

Limited Sample Size: Focus groups involve a small sample size, making it difficult to generalise findings to a larger population. Quantitative research is needed to validate insights from focus groups.

Potential for Groupthink: Group dynamics can sometimes lead to groupthink, where participants conform to dominant opinions, leading to biased results.

Moderator Influence: The skills and neutrality of the moderator play a crucial role in ensuring unbiased discussions. A moderator’s influence can impact the findings.

Subjectivity: Findings from focus groups are subjective and can be influenced by the personal experiences, attitudes, and biases of participants.

3. In-Depth Interviews

In-depth interviews are a qualitative research method in marketing that involves one-on-one conversations between a trained interviewer and a research participant. These interviews are structured and conducted in a way that allows for open-ended and in-depth discussions, exploring the participant's thoughts, opinions, and experiences. In-depth interviews are particularly valuable for gaining rich insights, understanding complex issues, and exploring emotions and motivations.

Advantages of In-Depth Interviews:

Rich and Detailed Insights: In-depth interviews offer a deep understanding of participants' perspectives, experiences, and motivations. Researchers can explore complex topics and uncover nuances that might be missed in other research methods.

Flexibility: Interviews can be adapted on the fly to explore unexpected topics, follow up on interesting responses, or delve deeper into particular areas of interest.

Personal Connection: The one-on-one nature of in-depth interviews often creates a more comfortable and open environment for participants to express themselves, leading to honest and candid responses.

Disadvantages of In-Depth Interviews:

Time-Consuming: In-depth interviews are resource-intensive, as they require a significant amount of time for planning, conducting, and analyzing. The process can be slower compared to other research methods.

Small Sample Size: Due to the time and effort required, the sample size for in-depth interviews is usually small. While this allows for detailed insights, it may limit the generalise ability of the findings to a larger population.

Interviewer Bias: The skills and biases of the interviewer can influence the direction of the interview and the interpretation of responses. This can introduce subjectivity into the research.

4. Observational Research

Observational Research is a method of marketing research that involves systematically observing and recording behaviour, events, or activities without directly interacting with or questioning the subjects. This method is often used to gain insights into consumer behaviour, product usage, and environmental factors.

Advantages of Observational Research:

Natural Behaviour: Observational research allows for the study of natural behaviours and interactions, as subjects are not influenced by direct questioning or interviews.

Objective Data: Data collected through observation is often more objective and less subject to bias compared to self-reported data from surveys or interviews.

Real-Time Insights: Observational research provides real-time insights, enabling researchers to capture behaviors and trends as they happen.

Disadvantages of Observational Research:

Limited Insight into Motivations: Observational research may provide data on what people do but often doesn't reveal why they do it. Understanding motivations and emotions may require complementary methods.

Observer Bias: Observers' personal biases and interpretations may influence the data collected, potentially leading to inaccuracies.

Ethical Concerns: In some cases, observing individuals without their knowledge or consent may raise ethical issues related to privacy.

5. Secondary Research

Secondary research, also known as desk research, is a method of marketing research that involves the collection and analysis of existing data and information from various sources. Instead of gathering primary data directly from respondents or conducting new experiments, secondary research relies on previously published or publicly available data. This can include information from industry reports, academic studies, government publications, competitor data, and other readily accessible sources.

Advantages of Secondary Research:

Cost-Effective: Secondary research is often more cost-effective than primary research methods, as it doesn't require the time, resources, and expenses associated with data collection from scratch.

Time-Efficient: It can provide quick access to a wealth of information, allowing businesses to gather insights and make decisions more rapidly.

Comprehensive Data: Secondary research often provides a broad overview of a particular topic or industry, helping businesses gain a deeper understanding of the market landscape.

Disadvantages of Secondary Research:

Limited Customization: Secondary research provides data that may not be specific to the research objectives or the unique needs of the business. It may lack the depth of insights that primary research can offer.

Data Quality: The quality of secondary data can vary, and businesses need to critically assess the reliability and credibility of the sources. Inaccurate or outdated data can lead to erroneous conclusions.

Lack of Control: Since the data has already been collected by others, businesses have no control over the research methods or questions used to gather the information.

6. Social Media Monitoring

Social media monitoring, also known as social media listening or social media analytics, is a marketing research method that involves tracking and analysing conversations, mentions, and trends on social media platforms. This method allows businesses to gain valuable insights into customer sentiment, brand perception, industry trends, and competitor activities.

Advantages of Social Media Monitoring:

Real-Time Insights: Social media monitoring provides real-time data, allowing businesses to stay up-to-date with the latest trends and customer sentiments. This is particularly valuable for timely decision-making and

response to emerging issues.

Customer Feedback: It offers a direct channel for capturing customer feedback and opinions, helping businesses understand what customers like or dislike about their products or services. This feedback can inform product improvements and marketing strategies.

Competitor Analysis: Social media monitoring allows businesses to track their competitors and understand their strategies, strengths, and weaknesses. This information can be used to gain a competitive edge.

Disadvantages of Social Media Monitoring:

Data Overload: Social media generates vast amounts of data, and sifting through this information can be overwhelming. Identifying valuable insights from the noise can be a challenge.

Biased Data: Social media data may not always be representative of the entire customer base, as it's limited to those who are active on social platforms. This can introduce bias into the findings.

Lack of Context: Social media conversations often lack context, making it difficult to fully understand the reasons behind consumer opinions or actions. Contextual information may be missing.

7. Online Analytics

Online analytics is a method of marketing research that involves the collection and analysis of data related to online activities, such as website visits, user behaviour, and digital marketing campaigns. It plays a crucial role in understanding how users interact with a website or online content, and it provides valuable insights for optimizing digital marketing strategies.

Advantages of Online Analytics:

Real-Time Data: Online analytics tools provide real-time data, allowing businesses to monitor website traffic and user behaviour as it happens. This immediacy is invaluable for making timely adjustments to marketing strategies.

User Behaviour Insights: Online analytics tools offer detailed insights into how users interact with a website, including page views, click-through rates, bounce rates, and conversion funnels. This information helps in identifying what's working and what needs improvement.

Segmentation: Analytics platforms allow businesses to segment their website visitors based on various criteria, such as demographics, geography, referral sources, and more. This segmentation helps in tailoring marketing efforts to specific audience segments.

Disadvantages of Online Analytics:

Privacy Concerns: Gathering user data for analytics purposes raises privacy concerns. Businesses must adhere to data protection regulations and obtain user consent where required.

Data Overload: Online analytics can generate a vast amount of data, which can be overwhelming. Businesses need to filter out the most relevant metrics to avoid analysis paralysis.

Technical Expertise: Effective use of online analytics tools often requires technical knowledge and expertise. Small businesses or individuals without such expertise may find it challenging to harness the full potential of

these tools.

8. Ethnographic Research

Ethnographic research is a qualitative research method used in marketing to gain a deep understanding of consumer behaviour, preferences, and culture. It involves immersing researchers in the natural environment of the target audience, whether that's in a physical location, a social context, or an online community. Ethnographers observe and interact with consumers over an extended period, often documenting their experiences and behaviours. The goal is to understand the context in which products or services are used, uncover unmet needs, and identify opportunities for marketing and product development.

Advantages of Ethnographic Research:

In-Depth Understanding: Ethnography allows researchers to delve deep into the lives of consumers, providing rich and detailed insights that quantitative methods may not capture.

Contextual Insights: It helps businesses understand how products or services fit into consumers' daily lives, the challenges they face, and the solutions they seek.

Natural Behaviour: Observing people in their natural environments reduces the chances of response bias, as individuals are more likely to behave naturally without the pressure of structured surveys or interviews.

Disadvantages of Ethnographic Research:

Time-Consuming: Ethnographic research is often a time-intensive method, as it involves prolonged engagement with participants, data collection, and analysis.

Small Sample Size: It typically involves smaller sample sizes compared to quantitative research, which may limit the generalisability of findings.

Observer Bias: Researchers may inadvertently influence the behaviour of participants through their presence, potentially introducing bias into the observations.

9. Experimental Research

Experimental research is a method used in marketing research to investigate causal relationships by manipulating one or more variables and observing the effect on another variable. In this approach, researchers design controlled experiments to understand how changes in specific marketing strategies or variables impact consumer behaviour, preferences, or attitudes.

Advantages of Experimental Research:

Causality: One of the primary strengths of experimental research is its ability to establish causality. It allows researchers to determine whether changes in marketing strategies directly lead to changes in consumer behavior or attitudes.

Control: Researchers have significant control over the experimental conditions, ensuring that extraneous factors do not confound the results. This control increases the internal validity of the research.

Replicability: Experimental studies can be replicated, and their results can be verified independently. This enhances the reliability and robustness of the findings.

Disadvantages of Experimental Research:

Limited Realism: The controlled environment of experiments may not fully replicate real-world conditions, potentially leading to a lack of external validity. Findings from experiments may not always generalise to actual consumer behaviour.

Ethical Concerns: In some cases, manipulating variables or providing incentives to participants may raise ethical concerns, especially if it involves potentially harmful marketing strategies.

Resource-Intensive: Experimental research can be resource-intensive in terms of time, money, and personnel. It may not always be feasible for small businesses with limited resources.

10. Mystery Shopping

Mystery Shopping is a method of marketing research in which individuals, known as mystery shoppers or secret shoppers, are employed to act as typical customers and assess the quality of products or services provided by a business. This technique is commonly used in the retail, hospitality, and service industries to evaluate various aspects of the customer experience. Mystery shoppers visit or interact with businesses, make observations, and provide feedback on their experiences.

Advantages of Mystery Shopping:

Unbiased Evaluation: Mystery shoppers provide an independent and unbiased perspective as they pose as regular customers. Their evaluations are not influenced by prior knowledge or expectations.

Assessing Customer Service: Mystery shopping is particularly valuable for assessing customer service quality, including the politeness and professionalism of staff, response time, and problem-solving capabilities.

Identifying Areas for Improvement: By highlighting areas where a business may be falling short, mystery shopping helps identify specific training needs and operational improvements that can enhance the customer experience.

Disadvantages of Mystery Shopping:

Costs: Employing and compensating mystery shoppers can be costly, especially when evaluations need to be conducted regularly or at multiple locations.

Limited Scope: Mystery shopping may not cover all aspects of a customer's experience, such as long-term product durability or post-purchase support.

Subjective Nature: Evaluations are based on the perceptions and interpretations of individual mystery shoppers, which can be subjective and not always reflective of the broader customer base.

5. QUESTIONNAIRE:-

The data collection process for drivers using social media analytics and business performance involved the following :

A structured questionnaire was developed to capture various aspects related to Drivers using social media platform. The survey included questions about demographic information, frequency of usage, gathering additional information such as feedback and improvement required in social media, and factors influencing impulse performance.

The survey was hosted on a reliable online survey platform and distributed to potential participants using convenience sampling methods. The survey link was shared across various online channels, including social media platforms, community groups, and Google Forms.

The number of responses received was monitored throughout the data collection period to ensure that the target sample size of 60 respondents was reached. Recruitment and promotion strategies were adjusted as needed to encourage more participation and achieve the desired response rate. A predetermined data collection period was specified during which participants could respond to the survey. This helped create a sense of urgency and encouraged timely participation, ensuring that data collection was completed within the specified timeframe. Data cleaning was performed to remove any incomplete or irrelevant responses, and then the data was analyzed using appropriate statistical techniques.

Sure, here's a sample questionnaire that could be used to gather insights on the use of social media analytics and its impact on business performance:

1. Demographic Information:

- What is your role within the organization?
- How long have you been working in your current role?
- What industry does your organization operate in?
- What is the size of your organization (e.g., number of employees, annual revenue)?

2. Social Media Analytics Adoption:

- Does your organization currently utilize social media analytics tools or platforms?
- If yes, which social media platforms do you primarily focus on for analytics?
- How long has your organization been using social media analytics tools?
- What are the primary objectives for using social media analytics in your organization?

3. Challenges and Limitations:

- What are the main challenges your organization faces in utilizing social media analytics?
- How does your organization address data privacy and compliance concerns when collecting and analyzing social media data?
- What resources (e.g., technology, talent) does your organization allocate to social media analytics initiatives?
- How do you measure the impact of social media analytics on business performance?

4. Benefits and Opportunities:

- What are the key benefits your organization has experienced as a result of using social media analytics?
- How does social media analytics contribute to improving customer engagement and satisfaction?
- In what ways does social media analytics help your organization stay competitive and identify new market opportunities?
- How do you leverage social media analytics to optimize marketing campaigns and drive sales?

5. Integration and Collaboration:

- How does your organization integrate social media analytics with other data sources (e.g., CRM, market research)?
- To what extent does your organization collaborate across departments (e.g., marketing, sales, customer service) in utilizing social media analytics?

6. Future Trends and Strategy:

- What future trends do you anticipate in the field of social media analytics, and how do you plan to adapt your strategy accordingly?
- How does your organization plan to invest in social media analytics tools and capabilities in the future?
- What are the key strategic priorities for your organization in leveraging social media analytics to drive business performance?

7. General Feedback:

- Are there any additional comments or insights you would like to share about the use of social media analytics in your organization?

This questionnaire can be customized further based on specific objectives and target audience. Gathering responses to these questions can provide valuable insights into the adoption, challenges, benefits, and future trends of social media analytics in driving business performance.

6. DATA ANALYSIS AND INTERPRETATION:-

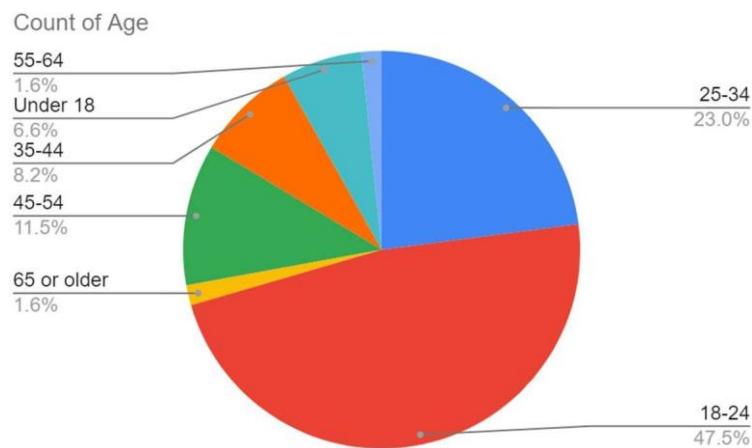


Fig 1: Age of the respondents

Interpretation-

From the above graph, we can interpret that the majority of the age is from the 18-24 group as is clearly shown in the graph. From this, we understand that most of the users who use Social media analytics and business performance as a platform are from the 18-24 age group.

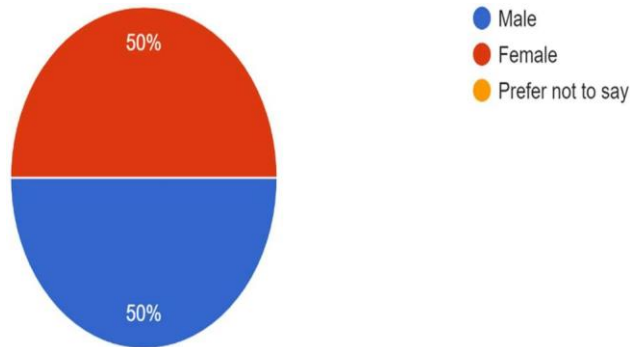


Fig 2: Gender of the respondents

Interpretation-

From the above graph, we can see there is an equal response from the male and female respondents.

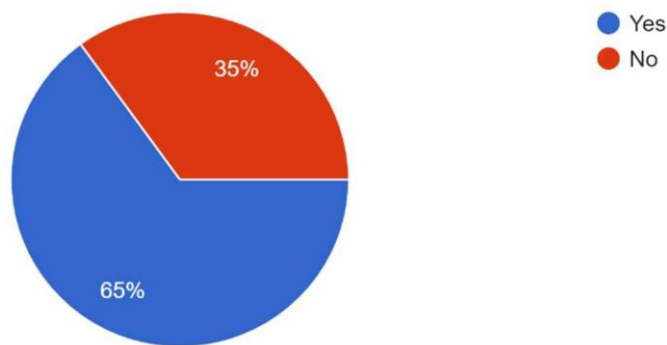


Fig 3: Whether respondents own a smart health watch

Interpretation:

From the above graph we can interpret that the majority of the users are using Social media analytics to enhance business performance with a percentage of 65, whereas 35% of the users are not social media analytics to enhance the business performance currently.

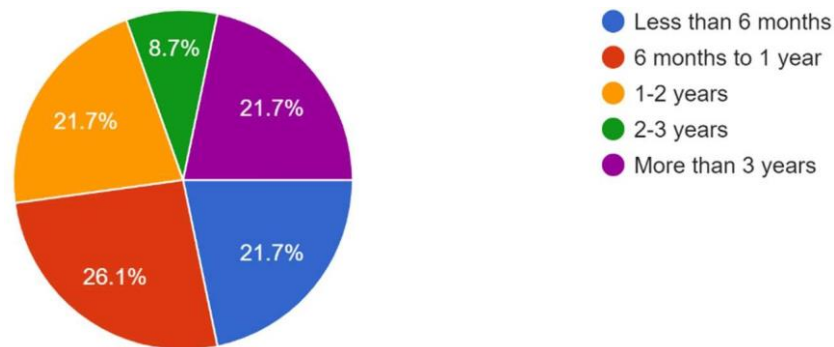


Fig 4: How long the respondents using a social media analytics and business performance. Interpretation: From the above graph, we can interpret how long they have been using social media analytics and business performance. In the above pie chart, we can see that 6 months to 1 year (26.1%), whereas, more than 3 years (21.7%), and 1-2 years, less than 6 months (21.7%), 2-3 years (8.7%). This means that on average we can say that the users are smart health watches from 1-3 years respectively

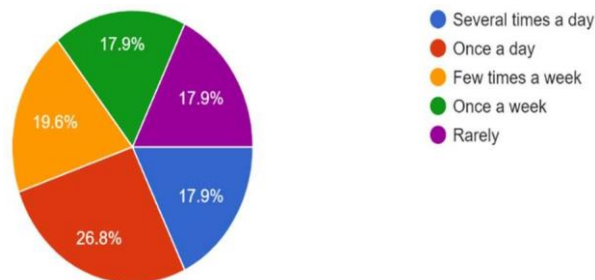


Fig 5: Frequency of the respondents of using social media analytics and business performance. Interpretations:

From the above graph, we can interpret how many times users are using social media analytics and business performance. In the above chart, we can see that users use social media once a day (26.8%), whereas users use them several times a day (17.9%), whereas users use them using few times a week (19.6%), respectively.

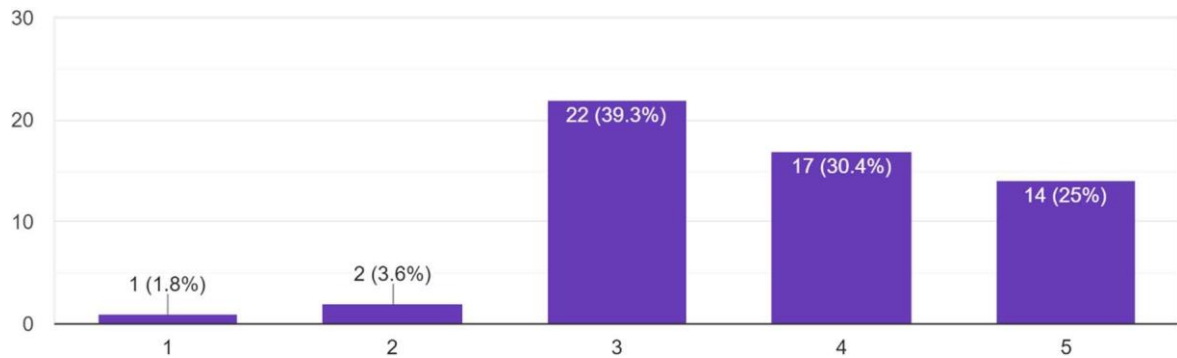


Fig 6: Ratings of respondents from 1 to 5 scale

Interpretations:

From the above graph we can interpret majority of the users have given a rating of 3 (with a percentage of 39.3), whereas some users have rated 4 with a percentage of 30.4 and 5 with a percentage of 25, this means that users are giving average feedback to the social media and analytics and business performance.

7. LITERATURE REVIEW

A comprehensive literature review on the topic of social media analytics and business performance would involve examining a range of academic articles, industry reports, and books. Here's an overview of key themes and findings from existing literature:

- Theoretical Frameworks:** Many studies propose theoretical frameworks to understand the relationship between social media analytics and business performance. Models like the Social Media Value Chain and the Social CRM Framework offer insights into how social media activities drive business outcomes.
- Metrics and Measurement:** Research often discusses various metrics used to measure social media performance (e.g., engagement, reach, sentiment) and business performance (e.g., sales, brand equity, customer loyalty). Scholars debate the effectiveness of different metrics and methodologies for measuring these constructs.
- Impact on Marketing and Branding:** Studies explore how social media analytics contribute to marketing effectiveness and brand management. They examine factors influencing brand engagement, customer perceptions, and purchase intentions through social media interactions.
- Customer Relationship Management (CRM):** Research delves into the role of social media analytics

in enhancing customer relationship management strategies. Scholars investigate how businesses can use social media data to personalize customer experiences, improve customer satisfaction, and foster brand advocacy.

5. **Innovation and Competitive Advantage:** Some studies focus on the role of social media analytics in driving innovation and gaining a competitive edge. They examine how businesses leverage social media insights to identify emerging trends, monitor competitor activities, and innovate product/service offerings.

6. **Financial Performance and ROI:** Scholars analyze the financial implications of social media analytics on business performance. They investigate the relationship between social media investments and financial outcomes, such as revenue growth, profitability, and shareholder value.

7. **Industry-specific Insights:** Literature reviews often highlight industry-specific findings, showcasing how social media analytics impact various sectors such as retail, hospitality, healthcare, and finance. Researchers explore sector-specific challenges, opportunities, and best practices for leveraging social media data.

8. **Ethical and Privacy Considerations:** Discussions on ethical and privacy issues surrounding social media analytics are prevalent in the literature. Scholars examine concerns related to data privacy, consent, transparency, and algorithmic bias in the collection and use of social media data for business purposes.

9. **Emerging Trends and Future Directions:** Finally, literature reviews often identify emerging trends and suggest avenues for future research. They discuss topics such as the integration of artificial intelligence and machine learning in social media analytics, the rise of influencer marketing, and the impact of emerging social media platforms on business performance.

By synthesizing findings from these areas, researchers gain a comprehensive understanding of the current state of knowledge and identify gaps for further exploration in the field of social media analytics and business performance.

For your literature review on social media analytics and business performance, consider organizing it around key themes such as:

1. **Introduction to Social Media Analytics:** Discuss the evolution of social media analytics, its importance, and the emergence of various tools and techniques.

2. **Theoretical Framework:** Explore relevant theories or models (e.g., social media engagement theory, the impact of social media on consumer behavior) that underpin the relationship between social media analytics and business performance.

3. **Metrics and Measurement:** Review literature on the various metrics used in social media analytics, such as engagement rate, reach, sentiment analysis, and their implications for business performance.

4. **Impact on Marketing:** Examine studies on how social media analytics influence marketing strategies, including targeting, content creation, and customer segmentation, and how these strategies contribute to business performance.

5. **Customer Relationship Management (CRM):** Investigate how social media analytics can enhance CRM practices, such as customer feedback analysis, sentiment monitoring, and personalized communication, and their impact on business performance metrics like customer satisfaction and retention.

6. **Brand Management and Reputation:** Explore research on how social media analytics can help manage brand reputation, monitor brand sentiment, and mitigate crises, and their influence on business performance indicators like brand equity and market share.

7. **Competitive Analysis:** Discuss studies on using social media analytics for competitive intelligence, benchmarking, and understanding industry trends, and their implications for gaining a competitive advantage and improving business performance.

8. **Integration with Business Intelligence (BI):** Examine literature on integrating social media analytics with traditional business intelligence systems and how this integration enhances decision-making processes and overall business performance.

9. **Challenges and Future Directions:** Identify the challenges and limitations associated with social media analytics and business performance research, and propose future research directions to address these gaps.

10. **Conclusion:** Summarize the key findings from the literature review and highlight the importance of social media analytics for enhancing business performance in the digital era.

Ensure to cite relevant studies, provide critical analysis, and demonstrate how each piece of literature contributes to understanding the relationship between social media analytics and business performance.

8. **FINDINGS:**

Research findings on the relationship between social media analytics and business performance reveal several key insights:

1. **Positive Impact on Brand Awareness:** Studies consistently show that businesses leveraging social media analytics experience increased brand awareness and visibility. Engaging content, active community management, and targeted advertising based on analytics insights contribute to higher brand recall and recognition.
2. **Enhanced Customer Engagement and Loyalty:** Social media analytics enable businesses to better understand their audience preferences, behaviors, and sentiments. By tailoring content and communication strategies based on analytics data, businesses can foster deeper connections with customers, leading to increased engagement and loyalty.
3. **Improved Marketing Effectiveness:** Businesses that utilize social media analytics for marketing purposes often achieve higher campaign effectiveness and ROI. By tracking key metrics such as click-through rates, conversion rates, and cost per acquisition, businesses can optimize their marketing efforts and allocate resources more efficiently.
4. **Better Product and Service Innovation:** Social media analytics provide valuable insights into customer preferences, pain points, and unmet needs. Businesses can use these insights to inform product development, refine existing offerings, and identify opportunities for innovation, ultimately driving business growth and competitiveness.
5. **Revenue Generation and Sales Impact:** Research indicates a positive correlation between social media analytics utilization and revenue generation. Businesses that effectively leverage social media analytics for sales enablement, lead generation, and conversion optimization experience higher sales volumes and revenue growth.
6. **Competitive Advantage and Market Differentiation:** Businesses that leverage social media analytics gain a competitive edge by staying informed about market trends, competitor activities, and consumer sentiment. By monitoring social media conversations and industry developments, businesses can identify opportunities for differentiation and strategic positioning.

7. **Improved Customer Service and Satisfaction:** Social media analytics enable businesses to proactively address customer inquiries, complaints, and feedback in real-time. Timely and personalized responses based on analytics insights contribute to higher levels of customer satisfaction and retention.
8. **Risk Mitigation and Crisis Management:** Social media analytics serve as early warning systems for identifying potential crises and reputation threats. Businesses can monitor social media conversations for negative sentiment, emerging issues, and brand mentions, allowing them to take proactive measures to mitigate risks and protect their brand reputation.
9. **Data-Driven Decision Making:** Businesses that integrate social media analytics into their decision-making processes make more informed and data-driven decisions. By analyzing social media data, companies can identify trends, patterns, and insights that inform strategic planning, product development, and resource allocation. This data-driven approach enables businesses to allocate resources more effectively, optimize marketing campaigns, and adapt quickly to changing market conditions, ultimately leading to improved business performance.
10. **Measuring ROI and Performance Metrics:** Social media analytics provide businesses with valuable metrics for measuring the return on investment (ROI) of their social media efforts. By tracking key performance indicators (KPIs) such as engagement rates, click-through rates, and conversion rates, companies can assess the effectiveness of their social media marketing efforts and make adjustments as needed to improve performance. This ability to measure ROI and performance metrics accurately enables businesses to allocate resources more effectively and maximize the impact of their social media investments.
11. **Brand Awareness and Recognition:** Social media analytics play a crucial role in building brand awareness and recognition for businesses. By analyzing social media data, companies can identify opportunities to increase brand visibility, engage with their target audience, and enhance brand loyalty. This increased brand awareness and recognition can lead to higher levels of customer trust, increased brand equity, and ultimately, improved business performance.
12. **Personalized Customer Experiences:** Social media analytics enable businesses to deliver more personalized and targeted experiences to their customers. By analyzing social media data, companies can segment their audience based on demographics, interests, and behavior, allowing them to deliver tailored content, offers, and recommendations that resonate with individual customers. This personalized approach to customer engagement can lead to higher levels of customer satisfaction, increased loyalty, and improved business performance.
13. **Continuous Improvement and Innovation:** Businesses that embrace social media analytics are better positioned to continuously improve and innovate their products, services, and processes. By analyzing

social media data, companies can gather feedback from customers in real-time, identify areas for improvement, and test new ideas and concepts. This continuous cycle of feedback and innovation enables businesses to stay ahead of the competition, adapt to changing customer preferences, and drive sustained business performance over time.

In summary, the findings suggest that social media analytics have a profound impact on various aspects of business performance, including decision-making, ROI measurement, brand awareness, customer experience, and innovation. By leveraging social media data effectively, businesses can gain valuable insights that drive strategic decision-making, enhance customer engagement, and ultimately, drive long-term business success.

9. RECOMMENDATIONS:-

Based on the research findings and existing literature on social media analytics and business performance, here are some recommendations and suggestions for businesses:

1. **Invest in Robust Analytics Tools:** Allocate resources to invest in advanced analytics tools and technologies that enable comprehensive social media monitoring, measurement, and analysis. Choose tools that provide real-time insights, customizable dashboards, and predictive analytics capabilities to support data-driven decision-making.
2. **Define Clear Objectives and KPIs:** Establish clear objectives and key performance indicators (KPIs) for social media analytics aligned with business goals. Define metrics that measure both quantitative (e.g., engagement rates, conversion rates) and qualitative (e.g., sentiment analysis, brand perception) aspects of social media performance.
3. **Segment and Target Audiences:** Use social media analytics to segment audiences based on demographics, behaviors, and preferences. Tailor content and messaging to specific audience segments to enhance relevance and effectiveness. Leverage analytics insights to identify high-value customers and target them with personalized offers and promotions.
4. **Monitor Trends and Competitor Activities:** Stay informed about industry trends, competitor activities, and consumer sentiment through social media analytics. Monitor conversations, hashtags, and keywords relevant to your industry to identify emerging topics and opportunities for engagement. Benchmark your performance against competitors and adapt strategies accordingly.
5. **Engage with Customers in Real-Time:** Leverage social media analytics to monitor customer feedback, inquiries, and complaints in real-time. Respond promptly and empathetically to customer inquiries and issues to demonstrate responsiveness and enhance customer satisfaction. Use analytics insights to identify common pain points and areas for improvement in products or services.
6. **Experiment and Iterate:** Continuously experiment with different content formats, messaging

strategies, and advertising tactics on social media platforms. Analyze the performance of various experiments using A/B testing or multivariate testing methodologies. Iterate and refine strategies based on analytics insights to optimize results over time.

7. **Integrate Social Media with Other Channels:** Integrate social media analytics data with data from other marketing channels (e.g., email marketing, website analytics) to gain a holistic view of customer interactions and behavior. Use cross-channel analytics to identify synergies, optimize marketing spend, and maximize overall ROI.

8. **Stay Ethical and Transparent:** Adhere to ethical principles and best practices in the collection, analysis, and use of social media data. Respect user privacy, obtain consent for data collection when necessary, and be transparent about how social media data is used for business purposes. Maintain integrity and authenticity in social media communications to build trust with customers.

9. **Create a Data-Driven Culture:** Foster a data-driven culture within your organization by emphasizing the importance of data and analytics in decision-making processes. Educate employees across departments on how to interpret social media analytics and encourage them to use data to inform their strategies and actions. By empowering employees with data-driven insights, you can drive alignment and collaboration across the organization and maximize the impact of social media analytics on business performance.

10. **Experiment and Iterate:** Encourage a culture of experimentation and iteration when it comes to social media strategies. Test different content formats, messaging strategies, and posting times to identify what resonates best with your audience. Use A/B testing and experimentation frameworks to systematically test hypotheses and optimize your social media campaigns for maximum effectiveness. By continuously experimenting and iterating based on data-driven insights, you can refine your strategies over time and drive better business outcomes.

11. **Integrate with Customer Relationship Management (CRM):** Integrate social media analytics with your customer relationship management (CRM) system to create a unified view of your customers across channels. By combining social media data with customer interactions from other touchpoints, such as email, website, and sales interactions, you can gain a holistic understanding of customer behavior and preferences. Use this integrated data to personalize communication, tailor offers, and enhance the overall customer experience, ultimately driving business performance and loyalty.

12. **Invest in Employee Training and Development:** Invest in training and development programs to ensure that your team has the necessary skills and expertise to effectively leverage social media analytics. Provide training sessions, workshops, and certifications on social media analytics tools, data analysis techniques, and best practices. Additionally, encourage employees to pursue continuous learning and professional development opportunities to stay updated on the latest trends and advancements in social media analytics. By investing in your team's skills and capabilities, you can maximize the value derived from social media analytics and drive better business performance.

13. **Align Social Media Efforts with Business Goals:** Ensure that your social media efforts are aligned with your broader business goals and objectives. Identify how social media can contribute to key business outcomes, such as revenue growth, customer acquisition, or brand loyalty, and develop strategies and tactics

accordingly. By aligning social media initiatives with business goals, you can demonstrate the value of social media analytics in driving tangible business results and secure buy-in from stakeholders across the organization.

14. **Measure Long-Term Impact:** While it's important to track short-term metrics such as engagement rates and click-through rates, also focus on measuring the long-term impact of your social media efforts on key business metrics such as customer lifetime value, brand equity, and market share. Use advanced analytics techniques, such as predictive modeling and cohort analysis, to understand how social media engagement and interactions translate into long-term value for your business. By measuring the long-term impact of social media analytics, you can.

By following these recommendations and leveraging social media analytics effectively, businesses can enhance their performance, drive growth, and maintain a competitive edge in today's digital landscape.

10. SUGGESTIONS:-.

Here are some suggestions for leveraging social media analytics to improve business performance:

1. **Set Clear Goals and Objectives:** Before diving into social media analytics, define clear goals and objectives for your business. Whether it's increasing brand awareness, driving website traffic, or generating leads, having specific goals will guide your analytics efforts and help you measure success effectively.
2. **Identify Key Metrics:** Determine which key performance indicators (KPIs) are most relevant to your business objectives. These could include metrics such as engagement rate, reach, click-through rate, conversion rate, sentiment analysis, and customer satisfaction. Focus on tracking metrics that align with your goals and provide actionable insights for improving business performance.
3. **Choose the Right Tools:** Select social media analytics tools that align with your business needs and objectives. Consider factors such as data accuracy, ease of use, integration capabilities, and scalability when choosing a tool. Popular social media analytics tools include Hootsuite, Sprout Social, Buffer, Google Analytics, and Brand watch.
4. **Monitor Trends and Conversations:** Use social media analytics to monitor trends and conversations relevant to your industry, brand, products, and competitors. Pay attention to customer feedback, comments, and mentions on social media platforms to identify emerging trends, opportunities, and areas for improvement. This real-time monitoring can inform your marketing strategies, product development initiatives, and customer service efforts.

5. **Segment Your Audience:** Segment your audience based on demographics, interests, behavior, and purchase history to deliver personalized content and offers. Use social media analytics to understand your audience segments better and tailor your messaging and targeting strategies accordingly. Personalized communication can lead to higher engagement, conversion rates, and customer satisfaction.
6. **Track Competitor Performance:** Analyze competitor performance and benchmark your social media efforts against industry peers. Use social media analytics to identify competitors' strengths, weaknesses, and strategies, and learn from their successes and failures. This competitive intelligence can help you refine your own strategies, differentiate your brand, and gain a competitive advantage in the market.
7. **Optimize Content Strategy:** Use social media analytics to evaluate the performance of your content and optimize your content strategy accordingly. Identify which types of content resonate best with your audience, such as videos, images, infographics, or blog posts, and prioritize creating more of that content. Experiment with different formats, messaging, and posting times to maximize engagement and reach.
8. **Measure ROI and Attribution:** Measure the return on investment (ROI) of your social media efforts and attribute business outcomes to specific social media activities. Use tracking parameters, conversion tracking, and UTM tags to attribute website traffic, leads, and sales back to social media channels. This attribution analysis will help you understand the impact of social media on your bottom line and allocate resources effectively.
9. **Iterate and Improve:** Continuously analyze and iterate on your social media strategies based on data-driven insights. Monitor performance metrics regularly, identify areas for improvement, and experiment with new tactics and approaches. By continuously optimizing your social media efforts, you can drive better results and improve business performance over time.
10. **Stay Ethical and Compliant:** Ensure that your social media analytics practices comply with relevant laws, regulations, and ethical guidelines. Respect user privacy, obtain necessary permissions for data collection and analysis, and be transparent about how you use social media data. Upholding ethical standards will help build trust with your audience and protect your brand reputation in the long run.

By implementing these suggestions, businesses can harness the power of social media analytics to enhance their marketing effectiveness, improve customer engagement, drive sales and revenue, and ultimately, achieve their business goals.

11. **CONCLUSION.**

In conclusion, the social media analytics and business performance is significant and multifaceted. Through the synthesis of research findings and literature review, it is evident that businesses can derive various benefits from effectively leveraging social media analytics.

Social media analytics enable businesses to gain valuable insights into consumer behavior, preferences, and sentiment. By monitoring key metrics such as engagement rates, sentiment analysis, and audience demographics, businesses can tailor their marketing strategies, improve customer engagement, and enhance brand perception.

Moreover, social media analytics contribute to informed decision-making processes across different functional areas of the organization. From marketing and sales to product development and customer service, analytics insights empower businesses to optimize resource allocation, identify growth opportunities, and mitigate risks effectively.

Furthermore, businesses that invest in robust analytics tools and capabilities gain a competitive advantage in today's digital landscape. By staying agile, responsive, and data-driven, organizations can adapt to evolving market dynamics, capitalize on emerging trends, and maintain relevance in the eyes of consumers.

However, it is essential to acknowledge the limitations and challenges associated with social media analytics, including data quality issues, privacy concerns, and the dynamic nature of social media platforms. Addressing these challenges requires ongoing efforts to improve data governance practices, enhance analytical capabilities, and uphold ethical standards.

In essence, the integration of social media analytics into business operations has become indispensable for driving performance, innovation, and growth in the digital age. By harnessing the power of social media data and analytics insights, businesses can unlock new opportunities, mitigate risks, and ultimately, achieve strategic objectives in today's competitive marketplace.

12. REFERENCE.

References covering the topic of social media analytics and business performance

1. Kaplan, A. M., & Haenlein, M. (2010). Users of the world, unite! The challenges and opportunities of Social Media. *Business Horizons*, 53(1), 59-68.
2. Liang, T. P., & Turban, E. (2011). Introduction to the special issue social media as a platform for business innovation. *Information Systems Management*, 28(3), 187-192.
3. Smith, A. N., Fischer, E., & Yongjian, C. (2012). How does brand-related user-generated content differ across YouTube, Facebook, and Twitter? *Journal of Interactive Marketing*, 26(2), 102-113.
4. Zhang, Y., & Benyoucef, M. (2016). A critical review of online social network research in the context of business organizations. *Journal of Enterprise Information Management*, 29(1), 33-57.
5. Tuten, T. L., & Solomon, M. R. (2017). *Social Media Marketing*. Sage Publications.
6. Boyd, D., & Crawford, K. (2012). Critical questions for big data: Provocations for a cultural, technological, and scholarly phenomenon. *Information, Communication & Society*, 15(5), 662- 679.
7. Menon, S., & Soman, D. (2012). Managing and mining online social data for targeted brand viral marketing. *IEEE Transactions on Knowledge and Data Engineering*, 24(6), 1159-1172.
8. Mangold, W. G., & Faulds, D. J. (2009). Social media: The new hybrid element of the promotion mix. *Business Horizons*, 52(4), 357-365.
9. Sheth, J. N., Impact of emerging technology on marketing: A research agenda. *Journal of the Academy of Marketing Science*, 47(1), 53-70.