

STOCK MARKET PRICE PREDICTION

V.Koushik , J.Lenin Vignesh, A.Siva Gnana Krishna,K.Gowthami*

*Dept of AI&DS, Vel tech Hightech Dr.Rangarajan Dr.Sakunthala Engineering College, Avadi, Chennai
600062,India.*

Abstract

In this paper we would briefly look into how stock market prices prediction is done using various algorithms and the working behind them. Primarily we have used two algorithms for predicting the stock prices namely LSTM and Sequential algorithm. This model can be used for investing in the right stocks for yielding high-profitable returns .Stock markets are the pillars for any economy around the globe. Developing models relating to such domains would be a game-player in the future. We also analyze the stocks based on various features of the company's performance. Following this we predict the stock prices using the algorithm mentioned above.

Keywords: LSTM, Sequential Algorithm, ANN, SVM, Machine Learning, Prediction

1. INTRODUCTION

The world's securities exchanges incorporate tremendous abundance. The world stock prices crossed 80\$ trillion by the time of 2019 .To develop their speculation returns about the organization they looked for ways of gathering information. Before, Financial backers depended upon their own insight to recognize market designs, however this isn't plausible today because of the size of the business sectors and the speed at which exchanges are executed. Lately, speculation organizations have progressively utilized different types of computer based intelligence to research various monstrous measures for value and monetary information. Such frameworks support human speculation choice making and they have now been utilized for an adequately significant stretch that their Highlights and execution can be explored and investigated to distinguish which frameworks Further develop prescient execution when contrasted and different strategies. The aim is to differentiate headings for destiny AI (ML) securities change expectation studies in view of a survey of momentum writing. A Methodical writing survey gadget is applied to differentiate vital buddy explored Diary articles from the past twenty years, check and classify concentrates on which have Comparative techniques and settings, and later on comparison the examinations in each category with Recognize regular discoveries, certainly considered one among a type discoveries, constraints, and areas that want in addition examination. This will provide man-made brainpower and cash scientists with

Bearings for destiny research into the usage of ML techniques to assume securities change List values and patterns.

2.RELATED WORKS

Stock prediction using genetic algorithm:As represented in the initial two review classes, frameworks fundamentally founded on ANNS Or SVMS have had some achievement further developing securities exchange esteem expectation however, over the long haul, there gives off an impression of being a rising interest in attempting to additionally further develop results Utilizing multi-procedure draws near. One elective AI strategy that can possibly do this is integrating hereditary calculations with ANNS to diminish procedural limits. A hereditary calculation is a type of Developmental calculation.The developmental interaction starts with a bunch Of haphazardly produced issue arrangements. In every iterative age, the wellness of every arrangement is estimated by a goal capability. The arrangements with higher wellness are held and joined with other high wellness answers to make another version of arrangements. This cycle goes on until a specific number of ages have been made or the number of inhabitants in arrangements arrives at a palatable wellness level. The accompanying examinations Foster frameworks that incorporate ANNS. In the primary concentrate in this class by Kim in 2000,they propose a hereditary Calculation way to deal with highlight discretization and the assurance of association Loads for fake brain organizations to foresee the worth of a cost record in the stocks. Past exploration utilizing the blend of gas and ANNS has been utilized for preparing the organization, highlighting subset determination, and geography enhancement.

Stock prediction using Artificial neural network:The main arrangement of articles concentrates on that basically center around financial exchange Expectation utilizing fake brain organizations (ANNS). ANNS are computational Models in view of organic brain organizations. In the organization, sets of hubs are Assembled into layers beginning with an information layer and finishing with a result layer. Signals are sent (proliferated) through the associated hubs as they learn In view of models and endeavor to diminish the degree of expectation mistake. As the Framework is attempting to work on its presentation, loads are adapted to the signs between associated hubs. The examples for the S&P 500,DAX and FTSE file are from January 1,1965 to November 11, 1999. The example for Topix covers the period from January 1, 1969 to November 11, 1999 since information from prior years was not accessible. The Expectation execution for the brain network is considered in contrast to a benchmark Direct autoregressive model and expectation improvement is affirmed when applied To the S&P 500 and dax records. Enke and

Thawornwong (2005) utilize a procedure for obtaining AI data To evaluate the predictive connections for various monetary and financial Factors. By calculating the data gain for each model variable, a positioning of the obtained factors is not entirely set in stone to choose unquestionably the most grounded Important factors to be held in the determining models. Level assessment and grouping are examined for their ability to provide a viable figure of future qualities. A cross-approval method is also used to improve the generalizability of several models. The models are examined using S&P data from a 25-year period. The results show that the interchanging procedures guided by the arrangement produce many gambles that have more benefits than the purchase-and-hold methodology.

Stock market Analysis using AI techniques: Some of the most widely used techniques for dealing with the problem of stock market forecasting include ANNs and multi-method GAs. This third category includes work that utilized additional novel, or multi method, AI approaches in this issue space.. For decades, rule based expert systems have been utilized to empower inexperienced decision makers within a specific domain with domain specific knowledge. Lee and Jo(1999) created an expert system for anticipating the optimum stock timing using candlestick charting. Patterns and rules in this expert system can forecast future price fluctuations. Price fluctuation can be classified into five types: falling, rising, neutral, trend continuance, and trend reversal patterns. The trial results suggested that the information base that they created might give indications to assist investors in achieving higher returns on their investments. Between January 1993 -June 1998, many data were collected relating to stock markets and after processing them it revealed that the developed system was not dependent upon time and field. Zhang introduced a new stock trading method which incorporated dynamic asset allocation for assets.

3.MATERIALS AND METHODOLOGY

3.1 ARTIFICIAL NEURAL NETWORK:

ANN, is the smart data for records mining strategies that apprehend a few particular patterns from information and to sum up from it. Ann is healthy for reproducing and dissecting complicated examples in unstructured data when contrasted with the greater a part of the conventional techniques. The model proposes the important construction of a mind network that has neurons in them with numerous layers. The version works with 3 layers. It contains a statistics layer, stowed away layer and the end result layer. The data layer incorporates new factors and the hundreds on every data load is extended and brought and shipped off the neurons. the name of the game layer or the actuation layer contains these neurons. The entire weight is determined and is moved to the 0.33 layer that's the result layer. The end result layer incorporates only an unmarried neuron in an effort to provide the expected really worth concerning the shutting value of the stock. On this version, ANN assumes an extensive component in conveying the exact end result near the real costs of the inventory. ANN is generally applied in fields like photograph

acknowledgment, textual content acknowledgment, etc. A commonplace ANN model comprises three layers specifically: statistics layer, Stowed away layer and the end result layer.

3.2 LSTM:

The proposed system that learns the internet expects the nearby expenses of the stock with the assistance of LSTM. The LSTM is a discontinuous mind Framework layout utilized in the field of profound gaining knowledge of, assorted to conventional feed forward brain frameworks, LSTM has enter affiliations.in the least does the system now not center round single records but in addition to complete information plans,as an instance, LSTM is fabric for Endeavors, as an instance, undivided, related Handwriting acknowledgment, discourse acknowledgment and Acknowledgement of eccentricities in organized rush hour gridlock or IDS (interference region systems).LSTM stands for long short term memory which is best used for time-series related models.Since,stock predictions highly depend on time-series analysis LSTM algorithm is used to get the most accurate result.

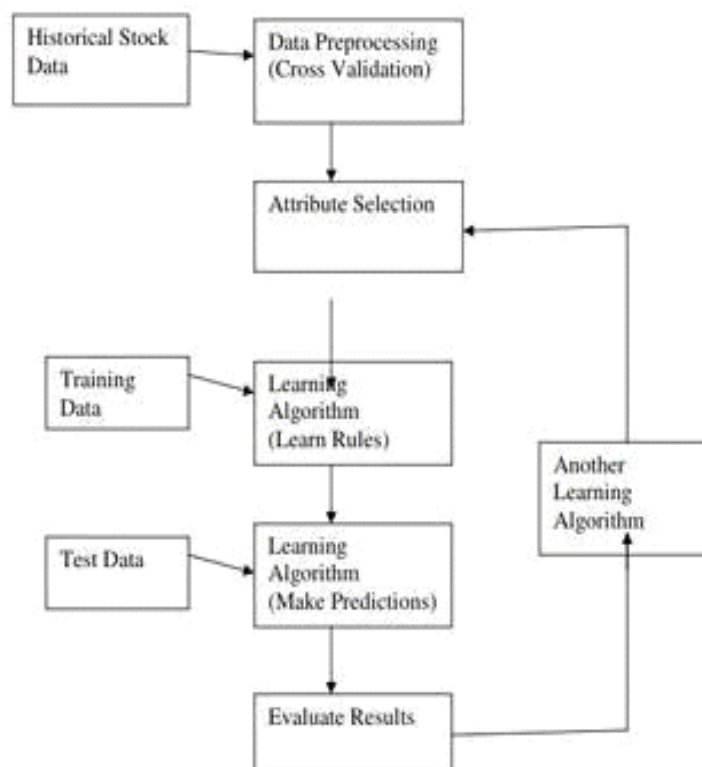


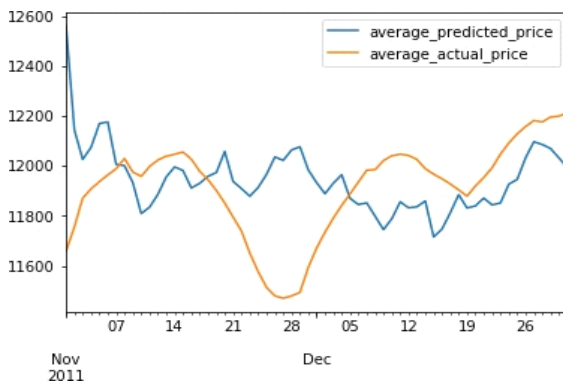
Fig 3.3 Architecture diagram

4.RESULTS AND DISCUSSION

4.1 METHODOLOGY

The prediction model highly depends on various machine learning tools and modules available. The LSTM model is implemented using the primary machine learning techniques. Firstly, the collection of historic dataset from the available sources is necessary to carry out the project. Following this we pre-process the data.

4.2PRE PROCESSING



In data pre-processing, we do feature engineering and all the missing values in the acquired dataset are processed and replaced with mean values. Later we check the relationship between the independent and dependent variables. Here, the stock prices are the dependent variables and the other variables are independent variables.

Fig 4.3 Average prices comparison

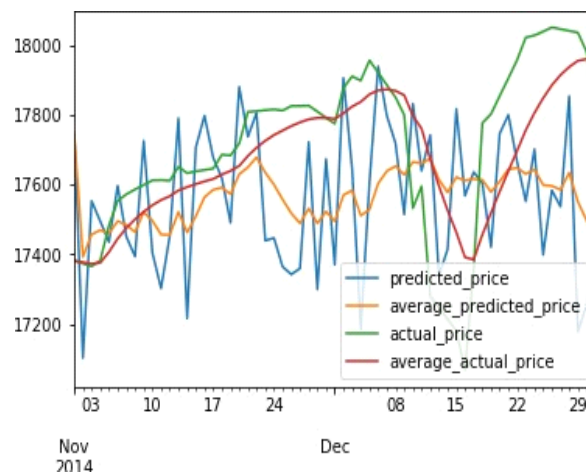


Fig 4.4 Pre-Processed dataset

4.5 PREDICTION

After multiple iterations, we did achieve to predict the stock prices so closely such that the predicted prices and the actual prices are close to each other. We will look how the prediction is visualized

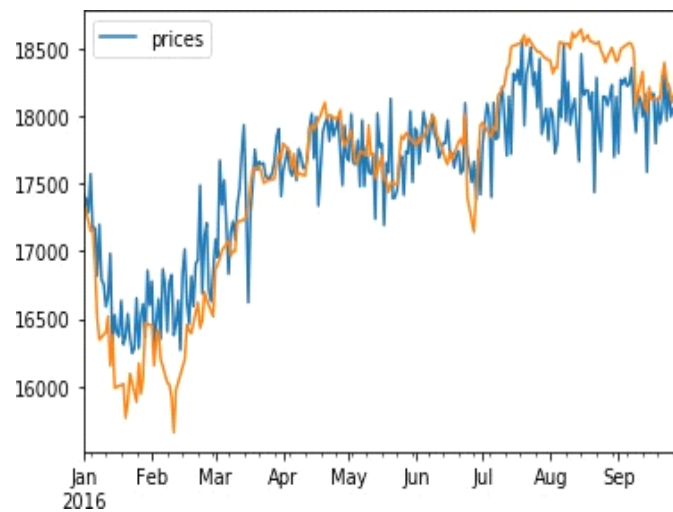


Fig 4.6 Resultant output

5.CONCLUSION

The goal of this project is to discover the headlines for destiny AI stock market expectations research in the light of an impulse writing survey. Given the ML-related frameworks, problems, and discoveries described in each decided on article, and the classes of medical category offered above, a few extremes may be made about our ebb and flow information on this area of analysis. First, there are strengths between ML strategies and the expectation problems with which they are related, that is corresponding to the task-innovation match (Goodhue & Thompson, 1995), wherein the framework is not set in stone by using the right fit among tasks and progress. Mock brain Networks are quality used to anticipate mathematical values from stock buying and selling lists. help vector machines are higher ideal for characterization problems, together with deciding whether or not the overall inventory market log need to cross up or down. Hereditary calculations use a shape of vital development thinking to try to distinguish larger body inputs or to forecast which shares to observe for a portfolio to provide the high-quality returns. while every observe has proven that the strategies can be efficiently applied, the programs of any single technique clearly have obstacles. system getting to know go-technique is a solution that could conquer a number of those obstacles. that is the hassle, sooner or later frameworks get so complicated that they're not beneficial. that is a hypothetical affordable trouble that may be solved in running assessments, the second one motive of this examination of preceding examinations is to take the generalization of the discoveries to the next degree. maximum checks take a look at your ML framework the use of a marketplace plus a term, with out considering whether or not the framework is viable under special situations.

REFERENCES

- [1] Poland Stock Market Prediction Using LSTM Recurrent Neural Network Adil MOGHARA *, Mhamed HAMICHEb, April 6-9, 2020, Warsaw
- [2] Optimizing LSTM for time series prediction in Indian stock market Anita Yadava,* C K Jhaa , Aditi Sharanb(2020).
- [3] Stock Market Prediction Using Machine Learning Abdulhamit Subasi, Faria Amir, Kholoud Bagedo, Asmaa Shams, Akila Sarirete(2021).
- [4]. Procedia Computer Science 216 (2023) 96–102, Machine learning approaches in stock market prediction: A systematic literature review, Latrisha N. Mintaryaa , Jeta N. M. Halima , Callista Angiea , Said Achmada,*, Aditya Kurniawana,*
- [5]. Predicting stock market index using LSTM Hum Nath Bhandari a , Binod Rimal b,* Nawa Raj Pokhrel c , Ramchandra Rimal d , Keshab R. Dahal e , Rajendra K.C. Khatri f, Machine learning with applications9(2022).
- [6] Forecasting directional movements of stock prices for intraday trading using LSTM and random forests Pushpendu Ghosh a , Ariel Neufeld b* , Jajati Keshari Sahoo , 2021
- [7] A machine learning algorithm for stock picking built on information based outliers Emilio Barucci a , Bonollo a,d , Federico Poli b , Edit Rroji c*,2021
- [8] Predicting stock market index using LSTM Hum Nath Bhandari a , Binod Rimal b,* , Nawa Raj Pokhrel Ramchandra Rimal d , Keshab R. Dahal e , Rajendra K.C. Khatri f,2022.
- [9]. A new LSTM based reversal point prediction method using upward/downward reversal point feature sets JuHyok Ua,b , PengYu Lua,* , ChungSong Kimb , UnSok Ryuc , KyongSok Pakc,2020.
- [10].Tsai, Yi ting, YuRen Zeng, and Yue Shan Chang.2018."Air Pollution by RNN and LSTM".