



Volume: 08 Issue: 02 | February - 2024 SJIF Rating: 8.176 ISSN: 2582-3930

Technical Project Status Display Information System

Preetham D¹, Aishwarya P²

Undergraduate Student, Computer Science Engineering, Vidyavardhaka College of Engineering
 Undergraduate Student, Computer Science Engineering (Artificial Engineering and Machine Learning), Vidyavardhaka College of Engineering

***____

Abstract -

This paper presents the development of a one-page web application aimed at providing stakeholders with a succinct overview of ongoing projects and recently completed ones within a timeframe. Utilizing HTML, CSS, and JavaScript, along with contemporary web technologies, the application delivers an interface that is both user-friendly and informative[1]. By synchronizing data in real-time with project management tools and incorporating data visualization techniques, the application facilitates efficient access to and interpretation of project-related information for stakeholders. Emphasizing the importance of such a tool in fostering transparency, enhancing communication, and supporting decision-making in project management contexts, this paper also delves into technical implementation aspects, such as integration with project management APIs, design, and considerations for responsive design. This work contributes to advancing web-based solutions for project management, offering valuable insights into the creation of streamlined and accessible tools tailored to stakeholder requirements[2].

Key Words: stakeholder, project management, data visualization, decision-making, streamlined.

1.INTRODUCTION

In the realm of project management, the need for streamlined and accessible tools to track project progress, communicate effectively, and make informed decisions is paramount[3]. This paper introduces the development of a one-page web application tailored to meet these needs by providing stakeholders with a concise snapshot of ongoing projects and recently completed ones within a two-week timeframe. Leveraging the fundamental web technologies of HTML, CSS, and JavaScript, along with modern web development practices, the application aims to deliver a user-friendly interface that facilitates efficient access to project-related information. By synchronizing data in realtime with project management tools and incorporating data visualization techniques, the application offers stakeholders an efficient means of interpreting project data and fostering transparency, communication, and decision-making within project management contexts. The significance of such a tool lies in its potential to enhance stakeholder engagement and streamline project management processes, ultimately contributing to improved project outcomes and organizational effectiveness[4]. This paper will delve into the technical implementation aspects, discuss the implications of the developed solution, and offer insights into the advancement of web-based solutions for project management.

2.Literature Review

The authors [1,] discusses web technologies and their different types such as browsers, HTML & CSS, web development frameworks, programming languages, protocols, servers, and data formats. Explains popular technologies used in browsers like Chrome, Firefox, Safari, and Opera. Covers programming languages used in web applications including JavaScript, Python, Ruby, and PHP. Mentions future web technology trends like Motion UI, Serverless architecture, and Single Page Applications (SPAs). These trends point to more interactive, animated, scalable and seamless web experiences being enabled by evolving frameworks and cloud architectures. They tackle key issues in improving user experience - like reducing page load times through SPAs, adding interactivity via Motion UI, and simplifying backend management using serverless platforms.

The authors [2,] highlights the vital role of web programming in shaping online experiences and its impact on modern society. Web programming includes technologies like HTML, CSS, JavaScript and server-side languages that power websites, web apps, and online services. Enables seamless user interactions, responsive design, dynamic content delivery. Also plays a key role in cybersecurity, accessibility, scalability and cross-platform compatibility. The paper underscores web programming's indispensable role in enabling seamless user interactions, responsive designs, engaging web experiences, and secured platforms. As the web advances with growing online usage across devices, understanding web programming is essential for all stakeholders to comprehend the digital experiences shaped by code and develop solutions attuned to evolving user expectations and demands.

The paper [3,] discusses project information systems (PIS) which help managers track and manage projects throughout their life cycle. PIS provides scheduling, resource management, budgeting, collaboration tools to successfully execute projects. Improves efficiency by increasing visibility into project tasks and status. Helps make timely decisions, meet deadlines, and achieve project objectives. Project information systems effectively support the planning, tracking, management and completion of projects by project teams. They lead to tangible improvements in efficiency, cost control, resource allocation, reporting and informed decision making through the project life cycle. Wider PIS adoption coupled with future enhancements can significantly boost productivity across project-driven operations.

The paper [4,] presents a cost-effective information display system for showing announcements and news on screens across a university. Uses Raspberry Pi devices running web browsers

© 2024, IJSREM | www.ijsrem.com DOI: 10.55041/IJSREM28633 | Page 1

to display dynamic web content pulled from a database. An inhouse content management system built with PHP, MySQL manages display content. Users can interact with screens by scanning QR codes with smartphones. The paper demonstrates a practical low-cost information display system built using Raspberry Pi devices and open source software. It fulfills key requirements like displaying multimedia content, managing display content from a centralized system, while enabling user interactivity via QR codes. Such solutions can be extended across education, corporate or public information display needs in a budget-friendly manner.

The paper [5,] in the process of creating an information system for project monitoring, various data collection and system development methods are employed. These methods help in designing a system that can effectively track and manage the progress of specific projects. In this context, the system is proposed to be implemented within PT TPK (presumably a company or organization) to assist them in monitoring the advancement of their projects. The system is constructed using several technologies and tools. PHP programming language is chosen as the primary language for building the system's functionality due to its versatility and widespread use in web development. MySQL is utilized as the database management system, providing a robust and scalable platform for storing and managing project-related data efficiently. Additionally, Fusion Chart is incorporated as a data visualization application within the system. This tool enables the representation of project data in various graphical formats, enhancing the understanding and analysis of project progress for stakeholders.

3.Data Representation

3.1 Project Cards:

-Each project can be represented as a card, displaying key information such as project name, status, progress, and completion date.

-Visual cues like color-coded tags or icons can indicate project status (e.g., "In Progress," "Completed," "Delayed").

3.2 Progress Bars:

-Utilize progress bars to visually represent the completion status of ongoing projects.

-Progress bars can provide stakeholders with a quick visual indication of how far along a project is toward completion.

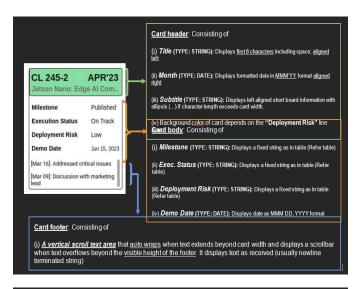
3.3 Timeline Visualization:

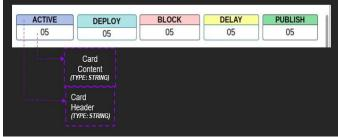
-This timeline visualization allows stakeholders to quickly grasp the timing and frequency of project completions within the two-week timeframe.

3.4 Responsive Design:

-Ensure that the data representation is responsive and adapts to different screen sizes and devices.

-This ensures that stakeholders can access and interpret project information seamlessly across various platforms.





4. Design Diagram

The design diagram serves as a visual representation of the architecture and structure of the one-page web application developed to provide stakeholders with project-related information. It illustrates the layout, components, and interactions within the application, offering insights into how data is presented and accessed. The design diagram acts as a blueprint for developers, guiding the implementation process and ensuring consistency across the application

Design Diagram

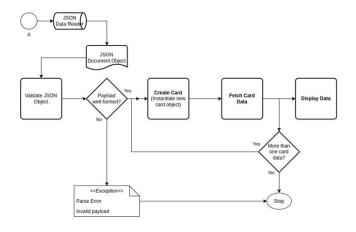


Fig -1: Order of Process

© 2024, IJSREM | <u>www.ijsrem.com</u> DOI: 10.55041/IJSREM28633 | Page 2



International Journal of Scientific Research in Engineering and Management (IJSREM)

Process:

1. Start

Start -> Fetch Data from JSON

2. Fetch Data from JSON

Fetch Data from JSON -> Handle Response based on the status

3. Handle Response

Handle Response -> Extract Projects Data from JSON file

4. Extract Projects

Extract Projects -> Create Project Elements Dynamically

5. Create Project Elements Dynamically

Create Project Elements Dynamically -> Iterate Over Projects

6. Iterate Over Projects

Iterate Over Projects -> Create ProjectDiv

7. Create ProjectDiv

Create ProjectDiv -> Section 1 Creation

Create ProjectDiv -> Section 2 Creation

Create ProjectDiv -> Section 3 Creation

8. Section 1 Creation

Section 1 Creation -> Create Name Element and display Title from JSON in this element

Section 1 Creation -> Create Date Element and display Date from JSON in this element

Section 1 Creation -> Create Subtitle Element and display Subtitle from JSON in this element

9. Create Name Element

Create Name Element -> Append Name Element to Section1

10. Create Date Element

Create Date Element -> Append Date Element to Section1

11. Create Subtitle Element

Create Subtitle Element -> Append Subtitle Element to Section 1

12. Section 2 Creation

Section 2 Creation -> Create Milestone Element and display Milestone from JSON in this element

Section 2 Creation -> Create Exec-Status Element and display Exec-Status from JSON in this element

Section 2 Creation -> Create Deployment risk Element and display Deployment risk from JSON in this element

Section 2 Creation -> Create Demo Date Element and display Demo date from JSON in this element

13. Create Milestone Element

Create Milestone Element -> Append Milestone Element to Section2

14. Create Exec-Status Element

Create Exec-Status Element -> Append Exec-Status Element to Section2

15. Create Deployment risk Element

Create Deployment risk Element -> Append Deployment risk Element to Section2

16. Create Demo Date Element

Create Demo Date Element -> Append Demo Date Element to Section2

17. Section 3 Creation

Section 3 Creation -> Create Notes Element and display Notes from JSON in this element

18. Create Notes Element

Create Notes Element -> Append Notes Element to Section3

19. Assemble ProjectDiv

Assemble ProjectDiv -> Append Section1 to ProjectDiv Assemble ProjectDiv -> Append Section2 to ProjectDiv Assemble ProjectDiv -> Append Section3 to ProjectDiv

20. Append ProjectDiv to Dashboard

Append ProjectDiv to Dashboard -> Iterate Over Projects (loop back)

21. End

Iterate Over Projects -> End

5.Implementation Results

->After doing some research about it we were able to create elements by using the following pseudocode

const projectDiv = document.createElement('div');
projectDiv.classList.add('project');

const section1 = document.createElement('div');
section1.classList.add('section1');

const name = document.createElement('h3');
name.textContent = project.title;

->We could also use some queries in JavaScript to extract Date in the required format which we were not able to do majorly in our first approach.

const date = document.createElement('h3'); const currentDate = new Date();

const options = { month: 'short', year: '2-digit' };
const formattedDate = currentDate.toLocaleDateString('en-US', options);

date.textContent = formattedDate.replace('', "'");

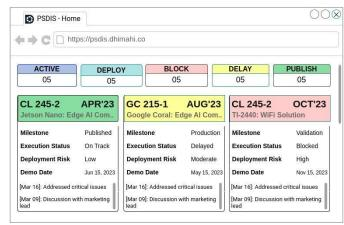


Fig -2 PC or Tablet View

© 2024, IJSREM | <u>www.ijsrem.com</u> DOI: 10.55041/IJSREM28633 | Page 3



ACTIVE DEPLOY
05 05

BLOCK DELAY
05 05

PUBLISH
05

GC 215-1 AUG'23

Google Coral: Edge Al Compute.

Fig -3 Phone Portrait View

May 15, 2023

Milestone

Demo Date

Execution Status

Deployment Risk



Fig -4 Phone Landscape View

6. GITHUB LINK

Kindly access the code for this project under the following Github link

"https://github.com/dhimahi-tech/project-status-display-information-system.git"

6.CONCLUSIONS

The development of the one-page web application aimed at providing stakeholders with a snapshot of ongoing and recently completed projects yields numerous benefits for project management and stakeholder engagement. By leveraging modern web technologies and incorporating real-time data synchronization and data visualization techniques, the application offers a streamlined and efficient means of accessing and interpreting project-related information.

One of the primary benefits of the application is its ability to enhance transparency within project management contexts. Stakeholders gain immediate insight into the current status of projects, enabling them to track progress, identify potential issues, and make timely decisions. Additionally, the application fosters communication among project team members and stakeholders by providing a centralized platform for sharing updates, feedback, and insights.

Furthermore, the application supports informed decision-making processes by presenting project data in a clear and digestible format. Stakeholders can quickly assess project metrics, trends, and priorities, empowering them to allocate resources effectively and prioritize tasks accordingly. Moreover, the integration with project management tools and the inclusion of interactive features enable stakeholders to customize their view of project data, enhancing usability and relevance.

Overall, the one-page web application contributes to the advancement of project management solutions by offering a user-friendly and accessible tool tailored to stakeholder needs. Its benefits extend beyond individual projects to encompass organizational effectiveness and efficiency. By providing stakeholders with a comprehensive overview of project status and facilitating communication and decision-making processes, the application enhances project outcomes and drives overall success. As organizations continue to embrace digital transformation and seek innovative solutions for project management, the development of streamlined and accessible tools like this web application remains essential for staying competitive and achieving strategic objectives.

ACKNOWLEDGEMENT

We would like to express my sincere gratitude to Dhimahi Technologies, Bangalore, for providing me with the opportunity to undertake this project as part of my internship. Their support, guidance, and encouragement throughout the duration of this project have been invaluable. I am grateful for the trust and confidence they placed in me, allowing me to apply my skills and knowledge to contribute to the development of the one-page web application. Special thanks to Subramanya Sheshadri Sir for his mentorship and assistance, which significantly contributed to the successful completion of this project. This experience has been instrumental in my professional growth and has provided me with valuable insights into the field of web development and project management.

REFERENCES

- 1. Mr. Sushil Bhardwaj, "A Brief Study on Web Technology".
- 2. Urinboev Abdushukur Abdurakhimovich (ISSN 2992-8869) "The Vital Role of Web Programming in the Digital Age".
- 3. Sagar S. Mehta, Prasad S. Puranik, Satish B. Sharma "A Review on Project Information System for Improving Efficiency of Project Development Cycle".
- Feras Al-Hawari, Hadi Etaiwi, Sahel Alouneh "A Cost Effective Information Display System based on Open Source Technologies".
- Dwi Puspita Sari, Syopiansyah Jaya Putra, Eri Rustamaji "The Development of Project Monitoring Information System (Case Study: PT Tetapundi Prima Kelola)".

© 2024, IJSREM | <u>www.ijsrem.com</u> DOI: 10.55041/IJSREM28633 | Page 4