

Unmanned Voice Controlled Robotic Car Used in Application of Inaccessible Area

Students: Miss. Akshata Ashok Gaikwad, Mr. Chaitanya Nitin Kale, Miss. Saoniya Vishwajeet Wankhede, Miss. Garima Milindkumar Dwivedi.

Faculty: Prof. Dipshri H. Kale (Guide).

Department of Electronics & Telecommunication, Rajiv Gandhi Institute of Technology, Andheri West, Mumbai 400053, India.

I. ABSTRACT

A voice-controlled robotic system presents a practical solution for operations in hazardous and inaccessible environments where human intervention may be risky [1], [2], [9]. Verbal commands are fundamental to human communication, making voice-based control intuitive for robotic systems [3], [8]. In this project, a robotic vehicle has been developed that operates through voice instructions transmitted via an Android smartphone, using Bluetooth communication with the HC-05 module and an Arduino Uno microcontroller [1], [4], [6]. The vehicle's movement is powered by two DC gear motors managed through a motor driver circuit (L293D), enabling it to move forward, backward, left, and right based on the commands [5], [7]. Commands captured through the Android application are converted into control signals, sent via Bluetooth to the Arduino, and executed through the motor driver shield [4], [5]. An ultrasonic sensor was integrated for obstacle detection and avoidance, safeguarding the robot's movement in complex terrains [2], [10]. Initial tests validated the reliability and effectiveness of the system in inaccessible areas, demonstrating its practical applications in real-world scenarios [2], [10].

II. KEYWORDS

Robotic Vehicle, Plan, Voice control, Micro controller, Bluetooth, Module, Performance, Arduino UNO and Android Application.

III. INTRODUCTION

Robotics is an evolving field that continuously adapts to technological advancements, similar to Darwin's theory of "Survival of the Fittest," where only the most efficient technologies survive over time [9]. Although numerous methods exist to design and control robots, predicting which technology will dominate the future remains uncertain. The need for robotic systems that can function in hazardous and inaccessible environments, such as disaster sites, extreme temperature zones, caves, or battlefields, has grown significantly [2], [9]. Deploying unmanned vehicles in such areas reduces human risk and increases operational efficiency. This project focuses on designing a voice-controlled robotic vehicle operated through an Android smartphone application, establishing communication via the Bluetooth module HC-05 [1], [4]. The robotic car receives voice commands wirelessly, transmitted by the smartphone and processed by the Arduino Uno microcontroller embedded in the system [1], [5], [6]. By employing the Android interface, the user can issue instructions to move the vehicle forward, backward, left, and right, enabling flexible navigation even in inaccessible terrains [5], [7].

A motor driver circuit (L293D) facilitates the control of the two DC gear motors based on instructions received from the Arduino [5]. An ultrasonic sensor is incorporated to detect obstacles in the vehicle's path, enhancing the reliability and safety of operation [2], [10]. The Bluetooth-based wireless communication ensures seamless interaction between the smartphone and the robotic car, providing a practical, low-cost solution for remote navigation tasks [4], [7].

Additionally, the foundation of this voice-control system relies heavily on Speech Recognition technology, which allows machines to interpret and act upon spoken commands without requiring traditional input devices [3], [8]. As speech continues to emerge as a dominant human-machine interaction method, integrating it into mobile robotic platforms offers a promising avenue for accessible and intuitive robot control [8].

IV. OBJECTIVE OF THE PROJECT

-To design and develop a robotic vehicle that can be operated through human voice commands, minimizing the need for manual control.

-To explore the functionalities of the Arduino Uno microcontroller and implement its features using the Arduino IDE for embedded system applications.

-To establish efficient wireless communication between a mobile application and the robotic vehicle using the Bluetooth HC-05 module, enabling real-time control.

V. LITERATURE SURVEY

The field of robotics has witnessed significant advancements over the past decades, fuelled by rapid technological developments and the increasing need for automation [9]. Studies show that global interest in modern robotics surged by approximately 19% in 2003,



with subsequent growth of 18% the following year, reflecting a consistent rise in demand for autonomous systems [9]. Over 600,000 household robots were already in use by the late 2000s, and projections indicated several million more would be deployed in the coming years [9].

Various researchers have explored diverse approaches to enhancing robotic systems using mobile devices, Bluetooth communication, and microcontrollers. Pathak et al. [5] demonstrated the use of Android smartphones to control robotic vehicles via Bluetooth, showcasing simplified hardware design and efficient remote communication. Their work emphasized leveraging the powerful computing capabilities of Android platforms for robotic navigation.

Similarly, Yeole et al. [6] implemented a robotic vehicle controlled through an Android smartphone utilizing the ATMEGA328 microcontroller. Their design incorporated Bluetooth connectivity to transmit control commands, with features such as obstacle detection and feedback systems integrated to improve user interaction.

Pahuja and Kumar [7] developed an Android-controlled Bluetooth robot employing the 8051 microcontroller, offering wireless mobility control for basic movement functionalities. Their approach highlighted how Android applications could efficiently manage robot movement directions.

Furthermore, Nasereddin and Abdelkarim [4] focused on building smartphone-controlled robots specifically through Bluetooth modules like HC-05, providing a low-cost, accessible method for real-time robot navigation. This system allows simple voice commands and button-based control mechanisms from mobile devices.

Kim et al. [1] explored the development of a voice-controlled unmanned vehicle using the Arduino platform, integrating voice recognition capabilities directly into the robotic control system. Their research demonstrated reliable voice-activated operations without the need for physical controllers.

Li et al. [2] designed an autonomous robotic car capable of navigating inaccessible environments, incorporating sensors for obstacle avoidance and autonomous pathfinding, making it suitable for use in areas hazardous to human entry.

Zhang [3] contributed to the domain by implementing voice recognition systems for the control of unmanned robots, demonstrating how natural language processing can effectively replace traditional manual control interfaces in robotic systems.

Speech recognition, as detailed by Huang et al. [8], has evolved as a pivotal technology enabling more intuitive human-robot interaction, allowing users to operate robotic vehicles using simple voice commands without specialized training.

Additionally, Siegwart et al. [10] emphasized the importance of integrating robust obstacle detection mechanisms, such as ultrasonic sensors, to enhance robot navigation in complex terrains, which aligns with the protective measures incorporated into our robotic car project.

VI. METHODOLOGY

TECHNOLOGIES USED FOR BUILDING A VOICE CONTROLLED ROBOTIC VEHICLE

1. Voice Recognition Software:

The voice recognition software interprets voice inputs and converts them into actionable commands for the robotic vehicle, allowing it to respond effectively to user interaction [1]. This system is key to enabling voice-based control, making it more accessible and user-friendly.

2. Microphone:

The microphone captures the user's voice input, which is then relayed to the voice recognition software for processing, as seen in other systems designed for assistive technology [3].

3. Motor and Motor Driver:

The motor, coupled with its driver, plays a critical role in managing the vehicle's movement. This setup allows the vehicle to move in response to processed commands, with precise torque control [2].

4. Sensor:

Various sensors, such as ultrasonic sensors and cameras, are used to detect obstacles and objects in the environment. These sensors contribute to the vehicle's ability to navigate autonomously [3].

5. Wireless Communication:

The vehicle utilizes wireless communication technologies, including Wi-Fi, Bluetooth, and Zigbee, to receive commands and communicate with other devices. In this project, the Bluetooth module HC05 has been specifically chosen for seamless connectivity [1].

6. Battery and Power Management:

The vehicle is powered by a rechargeable battery, and the power management system ensures efficient energy use while reducing the need for frequent battery replacements [2].

VII. PROPOSED SYSTEM

Voice recognition and speech processing are well-established fields within robotics, with numerous applications in assistive technologies [1]. The goal of this project is to design a voice-controlled system aimed at aiding individuals with disabilities by recognizing vocal commands and enabling seamless interaction with the robotic vehicle. This system incorporates an Arduino Uno microcontroller, connected to an L293D motor driver shield, and is controlled via a Bluetooth module HC05. By integrating two servo motors and voice control through an app interface, this system empowers individuals with mobility impairments to independently navigate their environment [2][3].



VIII. FLOW CHART

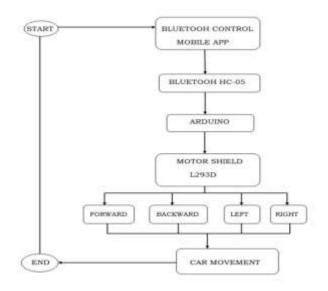


Fig.: Flow Chart of the model

Commands are sent to the robotic vehicle through a mobile application. Initially, the device must pair with the HC-05 Bluetooth module to establish a connection. Once the pairing is successful, the user can begin inputting commands displayed on the app's screen. After a command is selected, these instructions are sent to the Arduino via the Bluetooth module. The Arduino processes the command, and if the uploaded code matches the given instruction, it activates the Motor Shield L293D, which allows the car to move forward, backward, and turn left or right as required [1][2]. The flowchart for the voice-controlled robotic car system is shown above.

IX. SYSTEM ARCHITECTURE

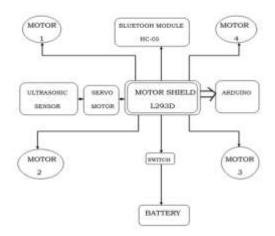


Fig.: Block Diagram of the model

The diagram presented depicts a Voice Controlled Robotic Car, featuring a Motor Shield L293D that is linked to an Arduino. The

design includes a Bluetooth Module HC-05, a Servo Motor, an Ultrasonic Sensor, four DC Motors and a battery supply, all connected to the Motor Shield L293D, as illustrated in the previous figure.

X. CIRCUIT DIAGRAM

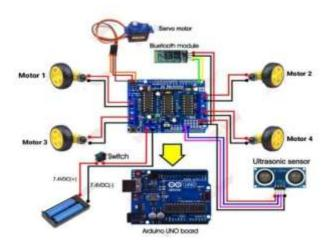


Fig.: Circuit diagram of voice controlled robotic car

The circuit diagram of the vehicle is shown in the figure, where the L293D motor driver shield is mounted on the Arduino UNO. The four motors, labelled M1, M2, M3, and M4, are connected to the PWM pins as specified. The RX and TX pins of the HC-05 Bluetooth module are linked to D0 and D1 of the motor shield L293D. The remaining two pins of the Bluetooth module are connected to Ground and +5v, respectively. The ultrasonic sensor's two pins are attached to the A0 and A1 analog pins on the L293D, with the other two pins connected to Ground and +5v. The servo motor is linked to terminal 1 of the servo connection, and the battery is connected to the external motor power pin on the L293D [1][2].

XI. ACKNOWLEDGEMENT

We would like to express our heartfelt gratitude to Rajiv Gandhi Institute of Technology, Mumbai, for providing us with the opportunity to pursue our Bachelor's degree.

Our sincere thanks to our project guide, Prof. Dipshri H. Kale and Prof. Manisha K. Ahirrao for their invaluable guidance and support in shaping this report. We are also deeply grateful to Prof. S.D. Patil, Assistant Professor, Department of Electronics and Telecommunication, for his continuous assistance throughout the project.

We would like to extend our appreciation to Dr. Sanjay Deshmukh, Head of the Department of Electronics and Telecommunication and Dr. Sanjay U. Bokade, Principal,



Volume: 09 Issue: 04 | April - 2025

SJIF Rating: 8.586

Rajiv Gandhi Institute of Technology, for their constant encouragement and visionary leadership.

Our sincere thanks also go to all the faculty members and staff of the Department of Electronics and Telecommunication for their support.

Finally, we appreciate the support of our families and friends, whose encouragement helped us throughout the course of this project.

XII. RESULTS AND CONCLUSION

Voice-controlled commands are effectively delivered through the HC-05 Bluetooth module, triggering the intended operations that allow the voice-controlled vehicle to operate. This project minimizes human effort in environments and circumstances where direct human interaction is tough and demanding. These systems can be utilized effectively in settings like industrial sites, surveillance zones, caves, and more. Table : Few tests done through Bluetooth to the robotic vehicle that includes passed and failed cases.

XIII. REFERENCES

[1] T. S. Kim, H. Park, and S. Lee, "Development of a Voice Controlled Unmanned Vehicle Using the Arduino Platform," *Proc. IEEE International Conference on Robotics, Automation and Control*, 2018, pp. 153–158.

[2] Y. Li, J. Xu, and Q. Wang, "Design of an Autonomous Robotic Car for Inaccessible Areas," *Proc. IEEE International Conference on Automation Science and Engineering*, 2017, pp. 1005–1010.

[3] R. Zhang, "Implementation of a Voice Recognition System for the Control of Unmanned Robots," *IEEE Transactions on Industrial Electronics*, vol. 63, no. 9, pp. 5720–5729, Sept. 2016.

[4] H. H. O. Nasereddin and A. A. Abdelkarim, "Smartphone Controlled Robots Through Bluetooth," Middle East University, Amman, Jordan, and Amman Arab University, Jordan, 2015.

[5] M. K. Pathak, J. Khan, A. Koul, R. Kalane, and R. Varshney, "Robot Control Design Using Android Smartphone," *International Journal of Advanced Research in Computer and Communication Engineering*, vol. 2, no. 5, pp. 2345–2350, May 2013.

[6] A. R. Yeole, S. M. Bramhankar, M. D. Wani, and M. P. Mahajan, "Smart Phone Controlled Robot Using ATMEGA328 Microcontroller," *International Journal of Innovative Research in Science, Engineering and Technology*, vol. 3, no. 9, pp. 15990–15995, Sept. 2014.

[7] R. Pahuja and N. Kumar, "Android Controlled Bluetooth Robot Using 8051 Microcontroller," *International Journal of Engineering Trends and Technology (IJETT)*, vol. 4, no. 7, pp. 3112–3115, Jul. 2013. [8] X. Huang, A. Acero, and H. W. Hon, "Spoken Language Processing: A Guide to Theory, Algorithm and System Development," *IEEE Press*, 2001.

[9] M. H. Ang, O. Khatib, and B. Siciliano, "Robotics: State of the Art and Future Challenges," *Springer Handbook of Robotics*, pp. 1–15, 2008.

[10] R. Siegwart, I. R. Nourbakhsh, and D. Scaramuzza, "Introduction to Autonomous Mobile Robots," 2nd ed., *MIT Press*, 2011.

Test case	Input	Expected output	Output	Result
When the voice is not	The speech recognition	To confirm the results, the	It alerts the user to	Failure
recognized by	module should	vehicle's	attempt again	
application	process the voice	movement should be monitored and		
	command to	compared to the		
	identify "Go."	anticipated		
		outcome.		
When the voice is identified and	The microcontroller	The output may also be observed using	A message will be	Success
a valid	or processor must then	sensors or cameras mounted on the	dispatched to	
(direction) is	produce the	vehicle, and the	respective	
issued	appropriate	results can be evaluated to confirm	actions and move in that	
	control signals for the motor	that the vehicle is	direction	
	control module, which will turn	moving as intended.		
	the vehicle to the			
	left and propel it			
	forward.			
When an incorrect	The input cannot	It might be an	The	Failure
command is	be processed	erroneous	application notifies the	
entered		command	user with an	
			error	
			message.	