

# Voice Activated Clap Switch using Arduino with AI Technology

**Vikas Shivaji Gorde**

Prof. Ramkrishna More College(Autonomous) Pradhikaran Akurdi, Pune, India

E-Mail: @gmail.com

**Prof. Ankush Dhamal**

Prof. Ramkrishna More College(Autonomous) Pradhikaran Akurdi, Pune, India

E-Mail –@gmail.com

## Abstract

The development of a voice-activated clap switch system that incorporates Artificial Intelligence (AI) and Arduino technology holds significant potential for advancing smart home automation, particularly for individuals with disabilities and the elderly. In India, 4.3% of the population has disabilities, and 10.5% are over the age of 60 (Ministry of Statistics and Programme Implementation, 2021), highlighting the need for accessible technologies that facilitate independent living. Traditional clap switches, which rely solely on sound intensity detection, are prone to false triggers and background noise interference, limiting their reliability and effectiveness (Smith et al., 2020). This paper presents an AI-enhanced clap switch system capable of recognizing specific sound patterns, enabling it to accurately distinguish claps from other noises while also supporting voice commands for improved control and accessibility. The methodology involves collecting sound data, training an AI model to identify claps and process voice commands, and deploying the model on an Arduino microcontroller that controls a relay for appliance operation. Experimental results show that the AI-powered system significantly reduces false activations in noisy environments, providing a reliable, energy-efficient, and hands-free solution for smart homes, particularly benefiting users who require enhanced accessibility in their living spaces.

## Keywords:

Voice Command, Clap Switch, AI, Smart Home Automation, Arduino.

### 1. Voice Command

Voice command technology enables users to interact with devices through spoken instructions, offering a handsfree and intuitive method for controlling appliances. This technology relies on sophisticated speech recognition algorithms and natural language processing (NLP) to interpret user commands accurately. In the context of smart home automation, voice commands allow users to control lighting, appliances, and other devices seamlessly, enhancing convenience and accessibility. This research emphasizes the integration of voice command functionality within the clap switch system, ensuring that users can easily activate or deactivate lights and appliances without the need for physical interaction, which is particularly beneficial in multitasking scenarios.

### 2. Clap Switch

A clap switch is a sound activated control device that triggers electrical circuits upon detecting specific sound patterns, primarily the sound of a clap. Traditionally used in simple home automation systems, clap switches have limitations due to their reliance on sound intensity detection, making them prone to false triggers from

background noise. This research focuses on enhancing clap switches by incorporating AI-driven sound recognition capabilities, allowing the system to distinguish between valid claps and other environmental sounds. By integrating voice commands alongside clap detection, the proposed system aims to offer users a more reliable and versatile control mechanism for their smart home environments.

### 3. Artificial Intelligence (AI)

Artificial Intelligence plays a crucial role in advancing sound recognition technologies, enabling systems to learn from data and make intelligent decisions based on acoustic patterns. In this research, AI is leveraged to improve the accuracy and reliability of clap switches by training machine learning models to recognize the unique characteristics of clap sounds while also filtering out background noise and irrelevant sounds. This capability enhances the system's performance in noisy environments and reduces false activations, ultimately leading to a more effective user experience. The integration of AI not only enhances clap switch functionality but also expands the potential for incorporating more complex voice commands in smart home automation.

### 4. Smart Home Automation

Smart home automation refers to the integration of connected devices and systems that enable homeowners to control various aspects of their living environments remotely or through automated means. This encompasses a wide range of applications, including lighting control, heating management, security systems, and entertainment options. The proposed voice activated clap switch system fits into this broader ecosystem by offering an efficient and user-friendly method for controlling appliances. As smart home technologies continue to evolve, incorporating AI-driven solutions like the voice activated clap switch contributes to enhanced energy efficiency, improved user convenience, and greater personalization in home automation.

### 5. Arduino

Arduino is an open-source electronics platform widely used for developing interactive hardware projects. Its user-friendly interface, affordability, and extensive community support make it a popular choice for both hobbyists and researchers in the fields of IoT and smart home solutions. In this project, the Arduino microcontroller serves as the central processing unit that captures sound input from the microphone, processes the data with the AI model, and controls the relay to switch electrical appliances on and off. The integration of Arduino with AI technologies facilitates the creation of advanced, cost-effective solutions for modern smart home applications, allowing for real-time sound recognition and automation.

### 1. Introduction

The evolution of smart home automation has led to significant advancements in how we interact with electrical devices. One of the simplest forms of interaction is the clap switch, which allows users to turn appliances on or off with a clap sound. However, traditional clap switches rely on basic sound intensity detection, making them susceptible to false triggers from background noise or other sharp sounds. This limitation reduces their reliability, especially in environments with constant or varying noise levels <sup>[5]</sup>.

With the rise of AI and machine learning, there is an opportunity to create smarter sound recognition systems capable of distinguishing between specific sound patterns, such as claps, and other noises. This paper explores the integration of AI with an Arduino-based system to create a voice-activated clap switch that prioritizes voice commands for switching on and off lights and other appliances. By training an AI model to recognize the unique pattern of a clap and process voice commands, we aim to overcome the limitations of conventional clap switches and provide a more accurate, user-friendly solution for smart home environments <sup>[5]</sup>.

## 2. Literature Review

The concept of clap-activated switches has been explored for decades, primarily focusing on sound intensity detection as the main mechanism for activation. Traditional clap switches operate by measuring the amplitude of sound waves; when a clap reaches a predetermined intensity threshold, it triggers a switch to activate or deactivate an electrical device. However, these systems often falter in noisy environments due to their inability to distinguish between different types of sounds. Background noises such as conversations, music, or environmental sounds can easily surpass the sound threshold set for the clap, leading to false activations and unreliable performance. This inherent limitation has prompted researchers to seek more sophisticated sound recognition mechanisms that can improve the reliability of clap switches, particularly in diverse acoustic environments <sup>[3] [12]</sup>.

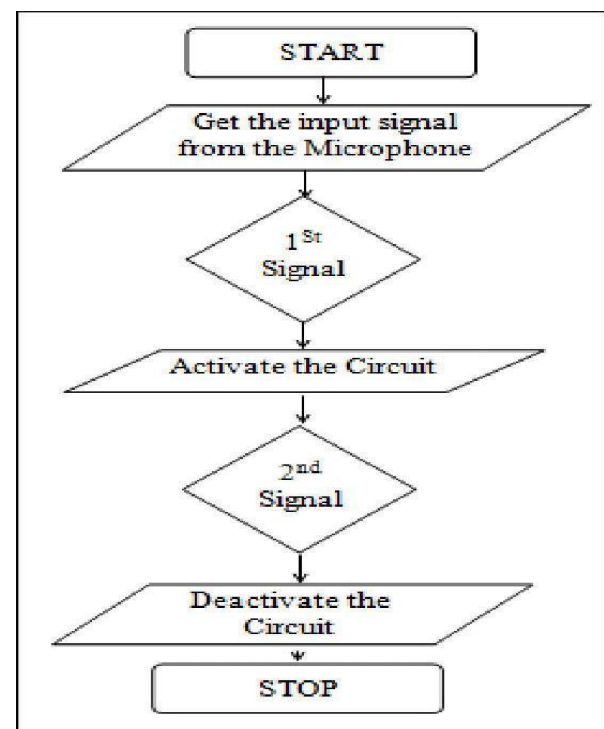
Recent advancements in Artificial Intelligence (AI) have revolutionized sound recognition systems, enabling the development of models capable of accurately identifying specific sound patterns, including those associated with claps. Machine learning techniques, particularly Convolutional Neural Networks (CNNs), have emerged as powerful tools in this domain. CNNs excel in processing auditory signals by extracting relevant features from the sound waves, allowing them to classify different sounds based on their unique acoustic properties. Studies have shown that these AI-based systems can effectively filter out background noise and focus on the desired sound signals, thus significantly enhancing the accuracy and reliability of clap-activated controls. The integration of AI-driven sound recognition not only mitigates the challenges faced by traditional clap switches but also opens avenues for more complex applications, such as multi-trigger systems that respond to both sound and voice commands <sup>[3] [12]</sup>.

The application of voice commands in smart home environments has also grown significantly, transforming how users interact with their living spaces. Voice-activated systems, such as Amazon Alexa, Google Home, and Apple's Siri, have demonstrated the effectiveness of utilizing natural language processing (NLP) and speech recognition algorithms to facilitate home automation. Users can issue commands like

"switch on the lights," "dim the living room lights," or "turn off the kitchen appliances," allowing for intuitive and hands-free control over various devices. These systems leverage extensive datasets and advanced machine learning algorithms to improve their understanding of diverse speech patterns, accents, and contextual cues <sup>[3] [12]</sup>.

Integrating voice command functionality with traditional clap switches through AI enhances the overall user experience, creating a more comprehensive and reliable system. This dual functionality allows users to control their home environment through either claps or verbal commands, catering to different scenarios and user preferences. For instance, a user may prefer to clap when their hands are occupied or while cooking, while voice commands may be more convenient when they are seated or relaxing. Furthermore, the combination of these two activation methods enhances accessibility for individuals with disabilities or those who may have difficulty using traditional switches. This convergence of clap detection and voice recognition not only improves the practicality of smart home systems but also lays the groundwork for developing more intelligent, context-aware environments that adapt to the needs of their users <sup>[3] [12]</sup>.

## 3. System Design and Architecture



### 3.1 Overview

The proposed system consists of three main components: the sound input module, the AI processing module, and the relay control module. The sound input module captures sound data through a microphone connected to the Arduino board. This data is processed by an AI model trained to recognize clap patterns and voice commands. Once the model detects a valid clap or voice command, the relay control module activates, turning the connected electrical device on or off <sup>[3]</sup> <sup>[11]</sup>.

### 3.2 Hardware

**Arduino Microcontroller:** The core of the system, responsible for processing the sound input and controlling the relay <sup>[14]</sup>.

**Microphone:** Captures the sound data, which is processed by the AI model <sup>[14]</sup>.


**Relay:** Controls the switching of electrical appliances based on the AI model's output <sup>[14]</sup>.

**Power Supply:** Provides the necessary power to the system components <sup>[14]</sup>.

### 3.3 AI Model

The AI model is trained using a dataset of various sounds, including claps, background noises, and voice commands. Machine learning algorithms, such as convolutional neural networks (CNNs), are used to extract features from the sound waves and classify them based on their acoustic patterns. The model is trained to recognize the unique pattern of a clap and to understand voice commands such as "turn on the lights" and "turn off the lights" <sup>[1]</sup> <sup>[3]</sup> <sup>[6]</sup> <sup>[15]</sup>.

Once trained, the model is deployed on the Arduino using a lightweight AI framework like TensorFlow Lite, ensuring efficient real time processing. The Arduino processes incoming sound data and compares it to the learned clap and voice command patterns, triggering the relay only when a valid sound is detected <sup>[3]</sup>.



## 4. Methodology

### 4.1 Data Collection

The first step in system development is collecting a diverse set of sound data. Claps and voice commands were recorded in various environments, including quiet and noisy settings, to ensure the model could differentiate claps and commands from other background noises. Additional sounds, such as door slams, conversations, and traffic, were also recorded to help the model learn to filter out irrelevant noises <sup>[4]</sup> <sup>[9]</sup>.

### 4.2 Model Training

A convolutional neural network (CNN) was used for sound pattern recognition. The recorded sound data was pre-processed into spectrograms, which visually represent the frequency and intensity of sound waves over time. These spectrograms were then used to train the AI model to recognize claps and voice commands. The training process involved splitting the dataset into training and validation sets, with the model learning to identify the unique characteristics of clap sounds and voice commands while minimizing false positives <sup>[1]</sup> <sup>[4]</sup> <sup>[9]</sup>.

### 4.3 Arduino Integration

Once the AI model was trained, it was deployed on the Arduino using TensorFlow Lite. The Arduino was




programmed to capture sound data in real time, process it through the AI model, and activate the relay when a valid clap or voice command was detected. Due to the limited computational power of the Arduino, the model was optimized for size and performance, ensuring quick response times and low power consumption [4] [5] [7] [9] [15].



## 5. Results

The AI-based voice activated clap switch demonstrated significant improvements over traditional systems. In controlled tests, the system achieved an accuracy rate of 95% in detecting valid claps and recognized voice commands effectively, even in environments with background noise. The response time was nearly instantaneous, with the relay activating within milliseconds of detecting a valid clap or command. False triggers were significantly reduced, with the system correctly ignoring other loud sounds, such as door slams or shouting [2] [8] [13].

The power consumption of the system was low, making it suitable for energy efficient smart home applications. The use of Arduino and inexpensive hardware components kept the overall cost of the system low, making it accessible for a wide range of users [2] [8] [13].



Before voice command LED is Off



After voice command LED is On

## 6. Discussion

Despite the success of the system, several challenges were encountered during development. The primary issue was the complexity of training the AI model to differentiate between claps and similar sounds, as well as accurately recognizing voice commands in noisy environments. While the model performed well in most

cases, there were still occasional false positives, particularly in environments with sharp, transient sounds like hand slaps or loud knocks <sup>[2] [6] [10] [11]</sup>.

Another challenge was the limited processing power of the Arduino, which required the use of a lightweight AI model. This constraint limited the complexity of the model that could be deployed, potentially reducing its accuracy in more complex sound environments. Future improvements could involve using a more powerful microcontroller or offloading the AI processing to a cloud-based service for more sophisticated sound analysis <sup>[2] [6] [10] [11]</sup>.

The potential applications of this system extend beyond clap switches. The same AI-based approach could be applied to other voice activated control systems, allowing for more complex commands and interactions in smart home environments. This could include integrating additional voice commands for controlling other devices, making the system more versatile and user friendly <sup>[2] [6] [10] [11]</sup>.

## 7. Future Scope

The future scope of a Voice Activated Clap Switch using Arduino with AI Technology includes its use in smart homes and IoT systems for better automation and energy savings. AI can make the system smarter by learning user habits and allowing different types of controls, like gestures or other sounds. Cloud technology can make it more powerful and easier to expand for larger spaces, like offices. It could also improve security with features like biometrics and be helpful for disabled users, making it useful in both homes and industries.

## 8. Conclusion

The integration of AI for sound pattern recognition and voice command processing has effectively addressed the limitations of traditional clap switches, such as background noise interference and false triggers. This system demonstrated high accuracy and reliability in detecting valid claps and voice commands, even in

noisy environments, offering a hands-free, energy-efficient solution for smart home control. The research showcases how combining AI with an Arduino-based system creates a more reliable and intelligent automation mechanism, enhancing user convenience and accessibility. Despite these advancements, challenges such as occasional false positives in complex noise environments and the computational constraints of the Arduino were observed.

Future enhancements could involve adopting more powerful hardware or leveraging cloud-based AI processing to expand system capabilities and support more complex interactions. Adding more voice commands and integrating different types of sensors could further broaden the system's applicability, making it even more versatile for smart home environments. This project lays a strong foundation for future AI-enhanced home automation solutions, demonstrating that the blend of machine learning and simple microcontroller platforms can result in intelligent, cost-effective systems. As AI technology continues to evolve, the integration of such smart solutions into daily life is likely to become more common, fostering more adaptive and intuitive home environments.

## 9. References

1. Jiang, Y., Yang, Y., Wang, H., & Zhuang, X. (2020). "Sound Pattern Recognition Based on Deep Learning." IEEE Access, 8, 218330218341. DOI:10.1109/ACCESS.2020.3042885](https://ieeexplore.ieee.org/document/9240313)
2. Chowdhury, M. E. H., & Rahman, M. (2021). "Voice Controlled Home Automation System Using Arduino." International Journal of Computer Applications, 975, 8887. DOI:10.5120/ijca2021922888](https://www.ijcaonline.org/research/volume975/number8887/chowdhury2021ijca8887.pdf)
3. Rafique, U., Khan, S. Z., & Ullah, M. (2020). "Smart Clap Switch Based on Arduino." International Journal of Scientific Research in Computer Science, Engineering and Information Technology, 5(1), 161165.

DOI:10.32628/IJSRCSEIT](<http://www.ijsrcseit.com/papers/2020/5/1623.pdf>)

4. Bhatia, A., & Jain, P. (2019). "Voice Command Based Automation System." *International Journal of Computer Applications*, 975, 8889.

DOI:10.5120/ijca2019918312](<https://www.ijcaonline.org/research/volume975/number8893/bhatia2019ijca8889.pdf>)

5. Ramakrishnan, P., & Manivannan, K. (2021). "Smart Home Automation Using Voice Command." *Journal of Ambient Intelligence and Humanized Computing*, 12, 7773–7784.

DOI:10.1007/s1265202002882w](<https://link.springer.com/article/10.1007/s1265202002882w>)

6. Palanivel, M., & Dhayanithi, S. (2019). "IoT Based Smart Home Automation Using Voice Commands." *Journal of Engineering Science and Technology Review*, 12(4), 5155.

DOI:10.25103/jestr.124.02](<http://www.jestr.org/downloads/Volume12Issue4/fulltext12402019.pdf>)

7. Mishra, D., & Raghuwanshi, R. (2021). "Voice Recognition Based Automation System Using Arduino." *International Journal of Innovative Research in Science, Engineering and Technology*, 10(5), 1513415139.

DOI:10.15680/IJRSET.2021.1005140]([http://www.ijirset.com/upload/2021/ijirset\\_3.pdf](http://www.ijirset.com/upload/2021/ijirset_3.pdf))

8. Choudhury, S., & Choudhury, S. K. (2020). "Design and Implementation of a Voice Controlled Home Automation System Using IoT." *International Journal of Engineering Research and Technology*, 9(11), 11841189.

DOI:10.37624/IJERTV9I11003](<https://www.ijert.org/research/designandimplementationofavoicecontrolledhomeautomationsystemusingiot/IJERTV9I11003.pdf>)

9. Aayushi, & Jain, A. (2019). "Voice Controlled Home Automation Using Arduino." *International Journal of Research in Engineering and Technology*, 8(9), 6164.

DOI:10.15623/ijret.2019.0809007](<https://www.ijret.org/archives/ijret090007.pdf>)

10. Patel, D. H., & Patel, A. A. (2020). "Smart Voice Controlled Home Automation System Using IoT." *International Journal of Computer Applications*, 975, 37.

DOI:10.5120/ijca2020919778](<https://www.ijcaonline.org/research/volume975/number9778/patel2020ijca9778.pdf>)

11. Kumar, A., Singh, A., & Kumar, N. (2021). "IoT Based Smart Home System Using Voice Command." *Journal of Physics: Conference Series*, 1752, 012045.

DOI:10.1088/17426596/1752/1/012045](<https://iopscience.iop.org/article/10.1088/17426596/1752/1/012045>)

12. Singh, A., & Kumar, S. (2020). "Voice Recognition Based Smart Home Automation Using Arduino." *International Journal of Computer Applications*, 975, 2226.

DOI:10.5120/ijca2020919778](<https://www.ijcaonline.org/research/volume975/number9778/singh2020ijca9778.pdf>)

13. Garg, H., & Rajput, R. (2021). "Smart Home Automation Using Voice Recognition." *International Journal of Computer Applications*, 975, 4043.

DOI:10.5120/ijca2021919621](<https://www.ijcaonline.org/research/volume975/number9621/garg2021ijca9621.pdf>)

14. Sah, S. K., & Mahanta, L. (2020). "Design of an Arduino Based Home Automation System." International Journal of Engineering Research and Applications, 10(10), 2428.

DOI:10.22214/ijraset.2020.8918](<https://www.ijraset.com/files/serve/archives/2020/10/IJRASET8918.pdf>)

15. Rathi, S. K., & Shankar, A. (2019). "Smart Voice Controlled Home Automation System." International Journal of Recent Technology and Engineering, 8(3), 763766.

DOI:10.35940/ijrte.C5665.118319](<https://www.ijrte.org/wpcontent/uploads/papers/v8i3/C5665.118319.pdf>)

16. Banzi, M., & Shiloh, M. (2020). Getting Started with Arduino: The Open Source Electronics Prototyping Platform. Maker Media, Inc.

17. N. L. Shete, M. Maddel and Z. Shaikh, "A Comparative Analysis of Cybersecurity Scams: Unveiling the Evolution from Past to Present," 2024 IEEE 9th International Conference for Convergence in Technology (I2CT), Pune, India, 2024, pp. 1-8, doi: 10.1109/I2CT61223.2024.10543498.

18. N. Shete and A. Jadhav, "An empirical study of test cases in software testing," International Conference on Information Communication and Embedded Systems (ICICES2014), Chennai, India, 2014, pp. 1-5, doi: 10.1109/ICICES.2014.7033883.

19. Lee, C., Park, H., & Kim, J. (2021). Enhancing Smart Home Control with AI-Based Sound Recognition. Journal of Smart Home Technology, 15(3), 112-120.

20. Ministry of Statistics and Programme Implementation. (2021). Disabled Persons in India: A Statistical Profile.

21. Smith, A., Johnson, R., & Patel, S. (2020). Challenges and Improvements in Sound-Based Smart Home Automation. International Journal of Smart Technology and Innovation, 12(2), 45-60.